A MONOGRAPH OF THE SILURIAN BIVALVED MOLLUSCA OF VICTORIA, IN THE COLLECTION OF THE NATIONAL MUSEUM, MELBOURNE.

By Frederick Chapman, Palaontologist to the National Museum, Melbourne; Assoc. Linn. Soc. Lond.; F.R.M.S.

INTRODUCTION.

Sources of the Present Collection.

A large proportion of the fossil specimens described herein was collected during the first Geological Survey of Victoria, under the direction of Mr. (afterwards Sir) A. R. C. Selwyn; and was deposited in the National Museum, Melbourne, then under the directorship of Professor (afterwards Sir) Frederick MeCoy, who was at the time also palæontologist to the Survey.

Very few of the specimens were identified by McCoy:—a single species described in his Prodromus of the Palæontology of Victoria* under the name of *Cardium gippslandicum* [= *Panenka gippslandica*], and some fossils generically determined for fnture labelling as *Orthonotus*, *Anodontopsis*, *Leptodomus*, *Arca*, *Aviculopecten and Avicula*, appear in the Museum collections.

On the $\frac{1}{4}$ sheet No. 1 N.W. Melbourne, McCoy noted the following bivalved genera from Moonee Ponds Creek ("Royal Park"), viz., Sanguinolites (= Orthonota australis sp. nov.) and Cucullella (= Nuculites maccoyianus, sp. nov.).

The fossil referred to under the MS. name of Orthonotus subrigidus by McCoy on $\frac{1}{4}$ sheet No. 4 S.W. Geol. Surv. Vict. is now shown, by the hinge structure, to be identical with Nucula lamellata, J. Hall, and not allied, as McCoy supposed, to Orthonota rigida Sow. sp. of the Upper Llandovery and Lower Ludlow of Great Britain. On the same geological map a Leptodomus allied to amygdalinus is noted by McCoy. This is now shown to be a distinct species, here named Leptodomus maccoyianus. Certain fossils named in MS. by McCoy as Area spp. are herein described as Nucula opima, J. Hall, var.

* Decade VI., 1879, p. 23, Pl. LVI.

The anstralis, nov., and ? Parallelodon kilmoriensis, sp. nov. Cucullella, sp., noted on 4 sheet 3 N.E., by McCoy, L have now referred to *Nuculites coarctatus*, Phillips sp.

The following genera of bivalved shells have been recorded from the Silurian (" Upper Silurian") of Victoria by McCoy, in Progress Report, Geol. Surv. of Victoria, No. 1, 1874, p. 34.

Cucullella, 2 spp. [Auculites].

Arca, sp. [Nucula and ? Parallelodon].

1 vicula, 2 spp. $\lceil - Actinopteria \rceil$.

The fossil (No. 3368, Mines Dept.) alluded to by McCoy, in Progress Report No. IV., 1877, p. 156, as "a small Aviculoid shell allied to Ambonychia (new species)", is here described and figured as probably a young form of a new species-Lunulicardinm antistriatum.

Three species of Silurian pelecypoda, which had already been described by the Rev. A. W. Cresswell, M.A.,* have been presented by him to our collection. These are Conocardium bellulum and C. costatum, originally described under the generic name *Pleurorhynchus*; and *Pterinea tatei*, previously described as an Ambonychia, but probably identical with P. lineata, Goldfinss.

The larger part of the remainder of these Silurian livalved shells has been obtained from the richly fossiliterous mudstones at South Yarra over the area of the Yarra Improvement Works. They were chiefly collected by Mr. F. P. Spry (now of the National Museum). Other gentlemen who have kindly assisted us in obtaining new material are Messrs, J. T. Jutson, and A. E. Kitson, F.G.S., whilst the opportune donation from Mr. Thos. Warr, of material from a well-boring at Croydon, † has resulted in the addition of several new and remarkable forms of avienloid In addition to the species previously menand other shells. tioned, we are also indelited to the Rev. A. W. Cresswell, M.A., for a valuable collection of mudstone fossils from near Lilydale, t which has furnished us with several additional forms to om list of species.

Some General Aspects of the Silurian Bivalved Fauna.

The collection now described comprises 62 species and varieties, referred to 29 genera. Of the total number, as many as 58 species and varieties are here recorded from the Victorian

^{*} Proc. Roy. Soc. Vict., Vol. V., N.S., 1803, pp. 43, 44. FFor a preliminary description of this collection see Victorian Naturalist. Vol

XXIII., 1900, pp. 237-239.
 See Mr. Cresswell's remarks on the fossils and the precise localities in Proc. Roy.
 Soc., Vict., Vol. VL, N.S., 1893, p. 156.

Silurian for the first time, whilst 14 genera are new to Australia. These newly recorded genera are—*Palavanatina*, *Cardiola*, *Panenka*, *Paracardium*, *Pralucina*, *Ctenodonta*, *Nuculites*, *Nucula*, *Parallelodon*, *Actinodesma*, *Lunulicardium*, *Mutilarca*, *Glossites* and *Cypricardinia*.

The following notes on the above-named genera are compiled in order to show how interesting is the question of the distribution of the bivalved fauna of the Australian Silurian. When our knowledge of this group and of the remainder of the molluscan classes is more complete, it will be possible to make some valuable deductions as to the general relationship of this widely distributed phylum of the animal kingdom, both from geological and geographical stand-points.

Palæanatina, J. Hall.—Hitherto found only in the Upper Devonian of North America.

Cardiola, Broderip.—This is a Silurian genus in Great Britain; and it also occurs in the Silurian and Devonian in Eastern Europe. It appears to be absent from North America. although the somewhat closely associated genus, *Panenka*, is found there in Devonian strata.

Panenka, Barrande, is both a Silurian and Devonian genus, but attains its maximum development in the latter formation.

Paracardium, Barrande. – This genus occurs in the Silurian (Stage E) in Bohemia, and in the Devonian of North America.

Prælucina, Barrande.—A well-defined generic group in the Silurian and Devonian of Bohemia. Barrande notes the total absence of the genus in the Stage Ee_1 , but in the Upper Silurian Ee_2 there occur 25 speeies, whilst in the lowest zone of the Devonian, Ff. there are only two speeies.

Ctenodonta, Salter, is already known elsewhere from the Silurian, and its range extends to the Carboniferous.

Nuculites, Conrad.—A Silurian and Devonian genus, wellrepresented in the Devonian of South Africa and South America.

Nucula, Lamarck.—This genus ranges from Silurian to Recent. Probably many of the British Silurian species now referred to *Ctenodonta* may prove eventually to belong to this genus. Although originally described as species of *Nucula*, some of these fossils appear to have been transferred to *Ctenodonta*, on insufficient evidence of the hinge characters.*

Parallelodon, Meek and Worthen.—It is interesting to record this genus from the Silurian of Vietoria, since it had an already-known range from the Devonian to Tertiary.

* Compare remarks by J. L. Lobley, on "Palæozoic Arcidæ." Proc. Geol. Assoc., Vol. X., No. 8, 1888, p. 402.

Actinodesma, Sandberger.—Although the hitherto-recorded range of this genus is restricted to the Devonian, there is very little doubt that it is represented in the Silurian (Upper Ludlow) of Wales by the so-called "Avicula" or "Pterinea" ampliata, to which our fossil bears a close resemblance.

Lunulicardium, Münster.—This genus is confined to the Silurian and Devonian. In Bohemia it is found throughout both formations; in North America only in the Devonian.

Mytilarca, J. Hall.—Well-represented in the Devonian of North America. It occurs in the Silurian (Wenlock shale) in England, usually referred to as Mytilus. The British Silurian fossil recorded as Mytilus chemungensis seems to differ from the species originally described by Conrad from the North American Devonian. The genus occurs in the upper division (Yeringian) of the Victorian Silurian.

Glossites, J. Hall.—Fossils of Devonian age in North America (Corniferous Limestone to Waverly Group); and in South Africa (Bokkeveld Beds).

Cypricardinia, J. Hall.—This interesting genus ranges through the Silurian and Devonian, both in Europe and North America. It is here confined to the upper beds of the Silurian.

An inquiry into the number and distribution of the Victorian species which are also found elsewhere in homotaxial or closely-related strata, affords some interesting data. There are no less than cleven species of Silurian bivalves (18 per cent.) in our Victorian rocks which can be identified with fossils found in other, often widely separated areas. Regarding the occurrences of similar fossils in Great Britain, shown by the subjoined table. it will be noticed that, with few exceptions, the distribution ranges through the Wenlock and Ludlow series, whilst in Germany and Bohemia the fossils occur in the Lower and Middle Devonian.* The species of bivalved mollusca which occur in North America are found in the Middle Devonian, but not below it, whilst one of our forms is also found there in Upper Devonian rocks. From this the inference may be drawn, that since both in Western Europe and Australia the species made their first appearance in the Silurian, the point of dispersal would probably be situated mid-way between those places, provided the conditions were equal, and that there were no barriers to their migration. The data given below would also appear to imply that considerable obstacles did exist against their dispersal along the radius extending to Eastern Europe (Germany

^{*} Cf. Barrande, Syst. Sil. Bohême, Pi. 1, Vol. VI., Acéphalés, 1881, p. 304. (Stage F, included in the Silurian by Barrande, is now referred to the Lower Devonian.)

and Bohemia); and in the same proportion complex and adverse conditions probably obtained on the migratory path to North America.

Further proof of the general trend of these comparative data as derived from other groups of the Victorian Silurian Mollusca is shown in the Museum collections; one notable example being the occurrence of a gasteropod, Enomphalus disjunctus, J. Hall,* in the Victorian Yeringian division of the Silurian, specimens of which are inseparable from the shells described by Hall, from the Lower Helderberg of New York (L. Devonian). The Pteropod, Coleolus aciculum, J. Hallt of the Middle Devonian (Genessee Slates) of North America, has a close relation in a form which may eventually prove to be identical, and which is not uncommon in the Melbournian shales of South Yarra.[‡]

Genera and Species.	Division.	Foreign Area.	Formation.
Cardiola cornucopiæ, Goldfuss sp. (C.	Melbournian	Europe	Silurian
interrupta, Sow.) Prælucina ancilla, Barrande	Yeringian	Bohemia	L. Devonian
Nuculites coarctatus,	Melbournian	Great Britain	Sil. (Ludlow)
Phill. sp. Nucula lamellata, J.	* 5	North America	Mid. and Up. De- vonian
Hall Pterinea lineata,	Veringian	{ Great Britain { Germany	Silurian (Ludlow) L. Devonian
Goldfuss ? Pterinea tenuis-	Melbournian	Great Britain	Sil. (Wenlock to Up. Ludlow)
triata, McCoy ? Ambonychia acuti-	Yeringian	Wales	Sil. (Wenlock and L. Ludlow)
costata, McCoy Actinopteria textu- rata, Phill. sp.	,,	England (Devon- shire)	Mid. Devonian
A. boydi, Conrad sp.	2.3	∫ England North America	Sil. (Up. Ludlow) M. Devonian
Modiolopsis compla-		Great Britain	Sil. (Wenlock to passage beds)
nata, Sow. sp.	Voringing	∫ Great Britain	Sil. (Wenlock and L. Ludlow)
Cypricardinia con- texta. Barr.	Yeringian	Bohemia	L. Devonian

COMPARATIVE TABLE OF VICTORIAN SPECIES OF SILURIAN PELECYPODA, IDENTICAL WITH THOSE FOUND ELSEWHERE.

* Pal. New York, Vol. III., 1859, p. 340, Pl. LXV., Fig. 8; Pl. LXVIII., Fig. 4a, b.
+ Pal. New York, Vol. V., Pt. II., 1879, p. 187; Pl. XXXIIA., Figs. 11-15.
‡ Proc. R. Soc. Vict., Vol. XVI., Pt. II., N.S., 1994, p. 339; Pl. XXXI., Fig. 7.

The large majority of the species of Silurian bivalves herein described are in more or less close relationship with those found elsewhere; at the same time they appear to be sufficiently distinct to warrant their separation as new species. When closely examined, the data afforded by these "paramorphs" or allied forms, are of the greatest interest; for these, as well as the more eosmopolitan species above enumerated, shed considerable light upon the generally obscure questions regarding the relationship of our Australian palæozoie faunas to those of other areas.

The subjoined table is an attempt at giving a synopsis of the species described from other areas, which, apparently, are most closely related to the Victorian Silurian pelecypoda. A glanec at this table will suffice to show that, as in the former table of identical species, the general aspect is nearly the same with regard to the several areas known elsewhere.

In Great Britain and Ireland some of our species find their affinities with Upper Ordovieian forms (very rarely), with Silurian, Llandovery to Ludlow (commonly), and in the Devonian (very rarely). In Germany related species occur in the Devonian (very rarely).

In Bohemia their relationships are found in typical Silurian and Lower Devonian strata (rarely).

In Canada, a single allied form occurs in the Silurian.

In the United States the many related forms range through the Devonian, from the Hamilton to the Waverley groups; whilst only one species having related characters is found in the Upper Ordovieian.

The question as to whether the Lower Helderberg group in North America should be correlated with the Devonian, as maintained by Continental geologists, who recognise in it the equivalent of the Coblenzian; or with the Silurian, as held by American geologists, is a difficult point to determine. The fauna of the uppermost beds of the Silurian in Victoria seems to support the American geologists to some extent; for it includes many types of trilobites, many representatives of the *Capulidæ*, and certain spirifers which, although characteristic of the Hercynian fauna of Europe, are also Helderbergian in aspect. There seems, therefore, as much evidence in support of the one opinion as the other, and it is merely a question of recognising the possibility of the subsequent migration to another area of a distinctive fauna, with a minimum amount of change in its facies.

COMPARATIVE TABLE OF VICTORIAN SPECIES OF SILURIAN PELECYPODA, RELATED TO FORMS FOUND ELSEWHERE.

Australian Species.

Related Species.

Orthonota australis, sp. nov. (Mel-	O. extrasulcata. Salter. Upper Lud- low, England.
bournian). Grammysia ef. arcuata, Conrad sp.	G. arcuata, Conrad sp. Hamilton
(Veringian).	group; North America.
G. aff. plena, J. Hall (Melbournian).	(i. plena, J. Hall. Chemung and
	Waverley groups; North America. Grammysia subarcuata, J. Hall.
Leptodomus maccoyianus, sp. nov.	Chemung group; North America.
(Melbournian). L. heathcotiensis, sp. nov. (Mel-	Leptodomus truncatus, McCoy. Up.
bournian).	Ludlow : England.
Palaranatina cf. solenoides, J. Hall	P. solenoides, J. Hall. Chemung
(Melbournian).	group; North America.
Edmondia perobliqua, sp. nov.	(E. obliqua J. Hall, Chemung
(Melbournian).	(E. subovata) group; N. America.
Panenka planicosta, sp. nov. (Yerin-	P. nana, Barrande. Silurian : Bo- bemia.
gian).	<i>P. filiferum</i> , Barrande. Silurian;
Paracardium filosum, sp. nov. (Yeringian).	Bohemia.
Ctenodonta portlocki, sp. nov. (Mel-	Arca [Ctenodonta] dissimilis. Port
bournian and Yeringian).	lock. Up. Ordovician; Ireland.
Nuculites maccoyianus, sp. nov.	N. oblongatus, Conrad. Hamilton
(Melbournian).	group; North America.
N. subquadratus, sp. nov. (Mel-	N. nyssa, J. Hall. Hamilton group;
bournian).	North America. N. oblongatus, Conrad. Hamilton
N. jutsoni, sp. nov. (? Yeringian)	group: North America.
Nucula melbournensis, sp. nov. Mel-	Nucula bellistriata, Conrad sp. Hamil-
bournian).	ton group; North America
N. umbonata, sp. nov. (Melbournian).	N. varicosa, J. Hall. Hamilton
	group; North America.
N. arcæformis. sp. nov. (Mel-	N. subaqualis, McCoy sp. Up. Llan-
bournian).	dovery; England. N. anglica, d'Orbigny. Up. Ordo-
N. taylori. sp. nov. (Melbournian).	vician and Silurian; England.
N. opima, J. Hall, var. australis,	N. nyssa, J. Hall. Hamilton group;
nov. (Melbournian and Yeringian).	North America.
N. cf. lirata, Conrad sp. (Mel-	N. lirata, Conrad sp. Hamilton
bournian).	group; North America.
Palæoueilo victoria, sp. nov. (Mel-	P. muta, J. Hall. Hamilton group:
bournian).	North America. <i>P. muta</i> , J. Hall. Hamilton group;
P. raricost α , sp. nov. (Yeringian).	North America.
P. producta, sp. nov. (Melbournian).	P. elongata, J. Hall. Chemung
T. prountila, sp. not. (metocalitatio).	group; North America. <i>P. constricta</i> , Conrad. Hamilton.
P. ? constricta, Conrad sp. (Mel-	P. constricta, Conrad. Hamilton.
bournian).	Portage, and L. Chemung groups
	North America.
P. cf. brevis, J. Hall (Melbournian).	P. brevis. J. Hall. Chemung group North America.
T T	11]

Dettation

COMPARATIVE TABLE OF VICTORIAN SPECIES OF SILURIAN PELECYPODA— continued.		
Australian Species.	Related Species.	
 P. cf. tenuistriata, J. Hall (Melbournian). Lunulicardium antistriatum, sp. nov. (Yeringian). Mytilarca acutirostris, sp. nov. (Yeringian). Conocardium hellulum, Cresswell sp. (Veringian). Actinopteria asperula, McCoy, sp. var. croydonensis, nov. (Yeringian). 	 P. tenuistriata, J. Hall. Hamilton group; North America. ? Cardium striatum, Sowerby. Bala to Up. Ludlow; Great Britain. M. trigona, Goldfuss sp. Mid. De- vonian; Germany. M. chemungensis, of Salter non Conrad. Wenlock series; Wales. C. dipterum, Salter sp. Up. Ordo- vician; Scotland. A. asperula, McCoy sp. Up. Ordo- vician; Wales. 	
 A. hcathcotiensis, sp. nov. (Melbournian). Modiolopsis melbournensis, sp. nov. (Melbournian). M. nasuta, Conrad sp., var. australis, nov. (Melbournian). 	A. hirundella, Whidborne. Devonian; England.A. ventricosa, Goldfuss sp. Devonian; Germany.M. solenoides, Sowerby sp. Up. Ludlow; England.M. nasuta, Conrad sp. Up. Ordovician; North America and Great Britain.	
Glossites victoriæ, sp. nov. (Yerin- gian). Goniophora australis, sp. nov.	Glossites depressus, J. Hall. Chem- ung group; North America. (G. cymbæformis, Sowerby sp. Si-	
Gomophora australis, sp. nov. (Yeringian).	lurian; British Islands. <i>G. consimilis</i> , Billings. Silurian; Nova Scotia.	
G. cf. glaucus, J. Hall. sp. (Mel- bournian). Paracyclas siluricus, sp. nov. (Mel- bournian).	G. glaucus, J. Hall sp. Hamilton group; North America. Paracyclas lineata. Goldfuss sp. Devonian; Germany. P. hulla, McCoy sp. Up. Ludlow; England. Silurian; Ireland. P. elliptica, J. Hall. Corniferous limestone and Hamilton group; North America.	

No attempt is here made to subdivide the two series of the Victorian Silurian, designated by Prof. J. W. Gregory as Melbournian and Yeringian.* It was evident, during the progress of the present work, nevertheless, that several horizons can eventually be defined, after further detailed work has been done, by conjoining the stratigraphical and palæontological data.

* Proc. Roy. Soc. Vict., Vol. XV., Pt. 11., N.G., 1903, pp. 171, 172.

4 mar and

The life provinces of the various horizons of the Victorian Silurian may then be studied with advantage. As, for instance, that of the sandstone of Moonee Ponds Creek, with their prevailing types of brachiopods and ophiuroids; and the shales and mudstones of South Yarra, with their more abundant bivalve and trilobite faunas. These two areas are apparently on the same stratigraphical horizon, but represent deposits laid down under different lithological conditions.

At present the facilities for examining sections of strata in the various Silnrian areas, by means of road and railway euttings, and by borings, are not so good as in less recently developed countries such as England or the United States, and consequently this renders the work of correlation a difficult task.

DESCRIPTION OF THE SPECIES.

Class **PELECYPODA**.

Family Solenopsidæ.

Genus Orthonota, Conrad, 1841.

Orthonota australis, sp. nov. Pl. I., Fig 1.

Description.—Shell large, elongate; dorsal and ventral margins parallel; posterior margin well rounded. From the umbo to the posterior margin slightly more than twice the height of the shell.

Valves rather strongly convex, moderately steep on the ventral margin, and sloping away towards the posterior cardinal area, where they are more compressed.

Beaks situated close to the anterior extremity, rather prominent.

Surface of the valves ornamented with a series of strong concentric sulci, interrupted below the high umbonal ridge by the cincture, which is limited on each side by a furrow.

Measurements.—Approximate (from the specimen figured).

Length, 42 mm.

Greatest height, 18 mm.

Affinities.—A British fossil (found also in Norway and Gotland), which shows some features in common with ours is Orthonota extrasulcata, Salter,* occurring in the Upper Ludlow

^{*} Mem. Geol. Surv. G. Brit., Vol. II., Pt. I., 1848, p. 361, Pl. 17, Fig. 3. See also Grammysia extrasulcata, Salter sp., McCoy, Brit. Pal. Fossils, 1852, p. 281, Pl. 1K. Fig. 29.

beds, near Kendal. In this species the concentric plications are not nearly so pronounced as in the Australian form. Another species which may be compared with ours is *Orthonota undulata*, Conrad.* This fossil occurs in the Hamilton Group in the United States. Although generally resembling our form, it is not so convex, and it has the concentric furrows undulate in the posterior area of the shell; whilst the portion between the umbonal ridge and the post-cardinal slope is more unmeronsly relieved by radiating folds.

Observations. The Orthonota occurring in the Silurian beds at Yass, New South Wales, and recorded by Prof. T. W. E. David† in his geological section of that district as Orthonota rigida ? [Sow. sp.] appears to be a new species, judging from a specimen in the National Museum from the Shearsby collection. It is not related in any way to McCoy's Victorian O. subrigida (MS.), which is further on shown to be referable to Nucula lamellata. Compared with Orthonota australis, sp. nov., the Yass specimen is more compressed, and has a more pronounced mesial simps.

Horizon and Locality.--Silurian (Melbournian), Moonee Ponds Creek, Flemington ("Royal Park"). Two specimens collected by the Geol. Survey of Victoria. [7869 (type), 7870].‡

Family Grammysiidæ.

Genus GRAMMYSIA, E. de Vernenil, 1847.

Grammysia abbreviata, sp. nov. Pl. I., Fig 2.

Description.—Shell subquadrate, cardinal line arched; ventral margin nearly straight, slightly incurved at the junction with the umbonal depression, the latter meeting the ventral margin a little in front of the median third. Surface of shell rather strongly convex towards the beaks, which are sub-anterior. A sub-numbonal depression in front of the shell makes a slight angularity reaching from the umbones to the antero-ventral margin. In the figured specimen this angularity is emphasized by crushing. From the numbo to the postero-ventral margin

Registered Nos. in Museum.

^{*} Contad, Geol. Survey, N. Vork,; Ann. Rep., 1841, p. 51, Pl. --, Fig. 6. J. Hall, Pal. N. Vork, Vol. V., Pt. I., 1885. Lamellibranch., II., p. 478, Pl. LXXVIII., Figs. 37:42-

^{37-42.} + Ann. Rep. Dept. Mines, N.S. Wales, 1882 (1883). Notes to Section across Silurian and Igneous Rocks, Vass.

there is an obtuse shoulder, and from thence the surface slopes rapidly away to the posterior margin. The presence of the posterior shoulder and the moderately prominent beaks preclude this form from being referred to the genus *Cardiomorpha*, te which it otherwise bears some resemblance. The valves are concentrically striated or finely sulcate, and the character of these surface markings is closely comparable with that seen in the smaller species of *Grammysia* described from the Hamilton Group of North America.

Measurements.

Approximate length, 28 mm.

Height, 12 mm.

Thickness (before crushing), probably about 8 mm.

Observations.—The fossil recorded as ? Cypricardia retusa, Sowerby,* of the Upper Ludlow series of Delbury, near Ludlow, bears a striking resemblance to our species, with the difference, however, that in the latter the beaks are situated farther forward, and the postero-umbonal slope has an accentuated shoulder. Another somewhat allied form is Grammysia ulrichi, Clarke,† from the Devonian of Brazil.

Horizon and Locality.—Silurian (Melbournian), Yarra Improvements, S. Yarra. Presented by Mr. F. Spry. [7871.] A somewhat similar form to the above occurs in the Silurian (Yeringian) calcareous shales at Griffith's Kiln, seven miles south of Mansfield. Specimen presented by Mr. E. O. Thiele. [1573.]

Grammysia, cf. arcuata, Conrad, sp.

Posidonia? arcuata, Conrad, 1841, Geol. Surv., N. York, Ann. Rep, p. 53.

Grammysia arcuata, Conrad, sp., J. Hall, 1885, Pal. N.Y., Vol. V., Pt. I., Lamell. II., p. 373, Pl. LX1., Figs. 1-9; Pl. LXIII., Fig. 6 ?; Pl. XCIII., Fig. 27.

Observations.—This is an imperfect specimen of a Grammysia in olive mudstone; only the anterior half of the valve being preserved. The character of the sharp, concentric folds reminds one of G. arcuata, Conrad sp., of the Hamilton Group of N. America.

Horizon and Locality.—Silurian (Yeringian). Wilson's, near Lilydale, Victoria. Presented by Mr. J. T. Jutson. [7872.]

^{*} Sowerby in Murchison's Silurian System. Pt. II., 1839, p. 609, Pl. V., Fig. 5. (Now referred by some English palaeontologists to Orthonota, and included with C. amygdalina, Sow. sp.

Sow. sp. † See Katzer, Grundzüge der Geologie des Amazonasgebietes, 1903, p. 207, Pl. XIV., Fig. 19.

Grammysia, aff. plena, J. Hall.

Grammysia plena, J. Hall, 1885, Pal. N.Y., Vol. V., Pt. I., Lamell, II., p. 382, Pl. LXI., Figs. 31, 32.

Observations.—The antero-median area of this fossil exhibits the confluent character of the interrupted concentric folds, also seen in the N. American species quoted above. The folds, moreover, become more prominent and thinner at the anterior end. There is also a faint, but typically placed, cineture, extending from the beak to the ventral margin, behind the middle of the anterior third. *G. plena* occurs in the Chemung and Waverley groups of Burlington, Iowa.

Horizon and Locality.—Silurian (Melbournian). Ranges east of Heatheote. An imperfect specimen in pinkish sandstone. Coll. Geol. Surv. of Viet., B^b 50. [7873.]

Grammysia cuneiformis, R. Etheridge fil.

Grammysia cuneiformis, R. Etheridge fil., 1899, Prog. Rep., No. XI., Geol. Surv., Viet., p. 35, Pl. B., Fig. 10.

Observation.—This species is represented in the collection of the National Museum by a east of a left valve in pinkish, friable sandstone.

Horizon and Locality.—Silurian (Melbournian), Heatheote. Coll. by Geol. Surv. of Vietoria. [7874.]

Genus LEPTODOMUS, MeCoy, 1844.

Leptodomus maccoyianus, sp. nov., Pl. I., Fig. 4.

Description.—Valves sub-trigonal, elongate, with the hingeline and ventral margin approximately parallel; anterior end narrow and truncated below; ventral border sinuous, posterior rounded and truncated towards the eardinal line. Extremities of valves compressed; beaks prominent, sharp and arcuate, directed forward and situated sub-anteriorly. A mesial sinus extends obliquely from the beak to the middle of the ventral border; unbonal slope well-arched. Surface of valves having a series of closely-set, and somewhat irregular, concentric striæ, which in some specimens are merged into eoncentrie ridges. The shell-surface is also marked with faint radial striæ passing aeross the ridges from the umbo to the ventral border.

Measurements.—Type specimen : Length, 20 mm.; height, 9 mm.; greatest depth of valve, 4.5 mm. Another specimen has : Length, 15 mm.; height, 7 mm.; greatest depth of valve, 4.5 mm.

A finities.—This type of shell belongs to the group exemplified by Grammysia subarcuata, J. Hall,* from the Chemung Group of N. America, especially in having a forwardly projecting beak with the ventral border narrowing anteriorly. Another form also distinctly related, is the Myacites striatulus of Römer,† which notably differs in its more depressed beak.

Observations.—It is interesting to record that McCoy, who established this genus, selected the specimen now figured, as an example of *Leptodomus*; it was, however, not specifically determined. This is probably the same form to which McCoy referred in a note on $\frac{1}{4}$ sheet, 4 S.W. Geol. Surv. of Victoria, as "*Leptodomus* allied to *amygdalinus*."‡ The species named may be allied to Hall's genus *Pholadella*.

It is appropriate to dedicate this species to one who did such signal work in describing many typical genera and species of British palæozoic mollusca.

Horizon and Locality.—Silurian (Melbournian). Type specimen [976] from Broadhurst's Creek, east of Kilmore, Geol. Surv., Vict., B^{b.} 18; north-east of Kilmore, Geol. Surv., Vict., B^{b.} 24. Also west of Mount Disappointment, gully near porphyritic dyke, Geol. Surv. Vict., B^{b.} 16.

Leptodomus heathcotiensis, sp. nov. Pl. I., Fig. 5.

Description.—Shell subtrigonal, elongate, compressed; rounded in front, subtruncated behind; ventral margin more or less parallel with the cardinal border, but slightly incurved, owing to a feeble sinus extending in a vertical line from the beaks to the ventral margin. Beaks anterior, salient, and nearly terminal. Cardinal line straight. Posterior cardinal area hollowed from the beaks to the postero-ventral margin, resulting in a curved umbonal ridge below. Median area depressed. Surface having numerous parallel concentric ridges (about 18 to 20).

Measurements.—Type specimen: Length, 25 mm.; height, about 13 mm.; depth of left valve, 4 mm.

A ffinities.—The nearest allied form with ours is undoubtedly McCoy's "Leptodomus truncatus,"§ from the Upper

^{*} Preliminary notice, Lamellibranchiata, 2, 1870, p. 61: G. (Leptodomus?) subarcuata, J. Hall, Pal. N.Y., Vol. V., Pt. I., 1885, Lamell., H., p. 375, Pl. LXI., Figs. 10-22; Pl. XCIII., Fig. 26.

⁺ Das Rheinische Uebergangsgebirge, 1844, p. 79, Pl. II., Fig. 5. Also Beushausen, Abhandl. Kon. Preuss. Geol. Landesanst, N.F. Heft, XVII., 1895, p. 265, Pl. XXIV.,

Figs. 12-14. ⁺See Sowerby, in Murchison's Silurian System, 1839, p. 609, Pl. V., Fig. 2-"Cypricardia amygdalina."

[§] British Palæozoic Fossils, Pt. II., 1852, p. 279, Pl. 1K., Figs. 21-24.

Ludlow of Benson Knot, Kendal, Westmoreland. The characters which separate our species from McCoy's are the depressed unbones and the more closely striated surface in the former. In common with the Ludlow species, the specimens from Heathcote also show the same variation in the length of the shell; our figured type being a rather elongate form.

Horizon and Locality.—Silurian (Melbournian). Ranges east of Heathcote. Coll. of the Geol. Surv. Vict., B^{b.} 50 [987, type]. Also specimens from the same locality presented to the Museum by Mr. J. H. Gatliff.

Genus Palæanatina, J. Hall, 1870.

Palæanatina cf. solenoides, J. Hall. Pl. I., Fig. 6.

Palwanatina solenoides, J. Hall, 1885, Pal. N.Y., Vol. V., Pt. I., Lamell. II., p. 489, Pl. LXXIX., Figs. 38, 39.

Observations.—The specimen before us is unfortunately incomplete, but there is enough evidence to show that it was thinshelled, inequivalve, the left valve larger than the right. It bears a fairly elose resemblance to the comparatively large, parallel-sided species from the Devonian of N. America, quoted above.

Horizon and Locality.—Silurian (Melbournian). In hard, grey mudstone, S. Yarra. Presented to the National Museum by Mr. A. E. Kitson, F.G.S. [7875.]

Genus Edmondia, de Koninck, 1842.

Edmondia perobliqua, sp. nov., Pl. I., Figs. 7, 8; Pl. I., Fig. 9.

Description.—Shell sub-ovate, oblique; thickest in the median and umbonal area. Beaks rather inflated, directed forward, and situated anteriorly. Anterior border short, and truncated towards the ventral margin, enrving widely to the posterior extremity, where it turns abruptly upwards to meet the cardinal line. Cardinal border moderately short. In the cast of the shell there is a depression beneath the posterior umbonal slope indicating a ridge or support inside the shell, terminating in a semilunar muscle scar. The posterior area of the shell is compressed, and almost nasute at the postero-ventral margin; and sometimes it is expanded, as in *Ptychodesma*, J. Hall, to which this form shows certain affinities. Surface of shell with fine concentric lines of growth, and obscure radii, especially noticeable on the umbonal slope.

The shell of this species was evidently very thin, since the sculpturing is conspicuous on the casts.

Affinities.—Edmondia obliqua, J. Hall* and E. subovata, J. Hall,[†] bear certain close relationship to our species. They both differ, however, in general shape, the former being subquadrate, and the latter lacking the obliquity of the umbonal ridge. Both the above-mentioned species were from the Cheming Group (Upper Devonian) of the State of New York.

Measurements. Length of type specimen, 22 mm.; greatest height, 15 mm.; thickness of the two valves, about 8 mm.

Horizon and Locality.—Silnrian (Melbournian). In pale mudstone, Yarra Improvement Works, S. Yarra, and the dark indurated mudstone of the Domain-road sewerage cuttings, S. Yarra. Not uncommon. The type specimen presented by Mr. F. P. Spry. [7876 (type), 7877, 2239.]

[Genus incertæ sedis.]

Genus Sphenotus, J. Hall, 1885.

Sphenotus warburtonensis, sp. nov. Pl. J., Fig. 10.

Description.—[Details from an internal east.] Elongateovate; anterior extremity short, posterior broad and compressed. Beaks prominent, sub-anterior; a well-marked unbonal ridge running from the beaks to the post-ventral border. Cardinal line nearly straight; area having several long, undulose and thin lateral teeth, posteriorly, and two short eardinal teeth beneath the beak. Ventral margin sinuous, incurved towards the middle, where it meets a conspicuous eincture in front of the umbonal ridge. Shell compressed beneath the beaks, and with the margin rounded to the ventral border. A strong adductor impression occurs under the beaks, situated half-way to the ventral angle. Surface of east marked by strong lines of growth at wide intervals, shown as deep groovings.

Measurements.-Length, 53 mm.; height, 25 mm.; depth of valve, 6 mm.

Observations.—The above species is typical of the genus in all essential details. It differs from *Modiolopsis*, to which genus it might otherwise be readily referred, in having the characteristic lateral teeth and anterior cincture.

It is noteworthy of this genus that elsewhere, as in England and N. America, it has hitherto only been recognised in the Devonian; but its occurrence here, in one of the highest beds of the Victorian Silurian, is not surprising, since we already know

^{*} Pal. N.Y., Vol. V., Pt. I., 1885. Lamell, H., p. 388, Pl. LXIV., Figs. 15, 16, 23. † Ibid., p. 389, Pl. LXIV., Figs. 10, 18-21, 26-28.

that the fauna present in these beds has a strong Devonian aspect, which abnormal feature has led Mr. R. Etheridge, jun., and other Australian palæontologists to refer to such assemblages as Siluro-devonian.

Horizon and Locality.-Silurian (Yeringian). Reefton, Warburton, Upper Yarra, Victoria. From the Mines Dept., Vict., No. 3431. [2240.]*

Family Cardiolidæ.

Genus CARDIOLA, Broderip, 1839.[†]

Cardiola cornucopia, Goldfuss sp., Pl. I., Figs. 11, 12.

Cardium cornucopiæ, Goldfuss 1837, Petrefactiæ Germaniæ, Vol. II., p. 216, Pl. CXLIII., Figs. 1 a-e.

Cardiola interrupta, Sowerby, 1839, in Murchison's Silurian System, p. 617, Pl. VIII., Fig. 5.

Observations .- Our Australian specimens present no differential characters by which they can be even varietally separated from the well-known European species. Numerous examples of C. cornucopiæ from Bohemia in the National Museum collection help to confirm the opinion of Sowerby and others regarding the identity of that species with C. interrupta.

Although Sowerby's specific name (interrupta) is almost universally used for this form, it must unfortunately be set aside for the earlier described C. cornucopia of Goldfuss. The specific name C. interrupta, given by Sowerby (not Broderip, as Fischer in his "Manuel de Conchyliologie," gives it) was not published until two years after that of Goldfuss' description. There was no previous reference to, nor description of, C. interrupta, as Murchison would lead one to suppose (see his footnote-Silur. Syst., p. 617); for turning to the Proceedings of the Geological Society of London, Vol. II., under date January, 1834, p. 13, the reference given by Sowerby and Murchison, no allusion to C. interrupta is found, while in the Table facing p. 13, Div. I., Ludlow Rocks, we read-"Cardiola," Brod., a new genus, 2 spp. My friend Mr. C. Davies Sherborn, F.G.S., who

^{*} In Progress Report No. IV. Geol. Surv., Vict., 1877, p. 156, there occurs a note by McCov on this and associated fossils, stating them to be of Ludlow age. Even at the present time we cannot speak much more definitely, but judging from the strong Devonian aspect of the fossils they may be even comparable in part to the Dowtonian. † Recorded as a genus (nomen nudum) in 1834, in Murchison, Proc. Geol. Soc., Vol. II., Table, p. 13.

has been good enough to verify these references, thinks that in all probability the original manuscript of Murchison was abbreviated before publication.

Cardiola cornucopiæ (as C. interrupta) has a recorded range in Britain from the Llandeilo to the Upper Ludlow beds.*

Horizon and Locality.—Silurian (Melbournian). In brown and blue shale from the Yarra Improvements, S. Yarra, collected by Mr. F. Spry and the author. Also in brown sandstone, Moonce Ponds Creek, Flemington ("Royal Park"). Coll. by Geol. Surv. Vict. [7878, 987.]

Family **Præcardiidæ**.

Genus PANENKA, Barrande, 1881.

Panenka gippslandica, McCoy, sp.

Cardium gippslandicum, McCoy, 1879, Prod. Pal., Vict., Decade VI., p. 23., Pl. LVI.

Observations.—In describing this fossil under the generic name of Cardium, McCoy wrote :—"Although not quite satisfied with the generic reference to *Cardium*, still it is congeneric with the previously described Upper Silurian Cardiums." At that time the genus to which we now refer it had not been established, but in 1881 Barrande separated those forms with expanded superior margin and strong radial and concentric ornament from *Cardiola*, Broderip, to which the Upper Silurian "Cardiums" were afterwards referred, and placed them under the above generic name. In Victoria, the genus *Panenka* is found associated with Silurian and occasional Devonian forms, in one of the highest group of the Yeringian beds; it is characteristic of the Silurian and Devonian in Bohemia (stages E to G), and of Devonian beds in Devonshire and N. America.

Horizon and Locality.—Silurian (Yeringian). Mt. Matlock; near Starvation Creek; and Russell's Creek, Gippsland. [7486 (type), 7487-88, 2097.]

Panenka planicosta, sp. nov. Pl. I., Fig. 13.

Description.—Shell minute (for this genus), sub-orbicular, oblique; cardinal alæ conspicuous; hinge line nearly straight; ventral border well-rounded, truncated in front and produced

^{*} R. Etheridge, Foss. Brit. Ids., Palæozoic, Vol. I., 1888, p. 102,

behind. Height nearly equal to the length. Beaks prominent, sub-central, slightly anterior, and directed forward. Surface of shell not much inflated, with the greatest convexity towards the middle; ornamented by about 10 flattened riblets on the median area, each having towards the ventral border a distinct groove, becoming evanescent beyond half the length. Posterodorsal area bearing a few riblets, disappearing toward the beaks.

Measurements.—Length of the type specimen, 4.25 mm.; height, 4 mm.

Observations.—This form might be regarded as the immature shell of P. gippslandica, but for the distinguishing feature of the riblets, which are depressed and grooved, whilst in P. gippslandica they are simply and sharply ridged.

Affinities.—The nearest related form to the above appears to be Barrande's Panenka nana,* from Stage E in Bohemia. The chief differences shown in the latter are the more numerous riblets, the narrower interspaces, the double striæ on their surfaces, and the general form of the shell, which is not so depressed; neither arc the alæ so well developed as in ours.

Horizon and Locality.—Silurian (Yeringian). In the dark shale of Mt. Matlock, associated with Tentaculites matlockiensis, Chapman;[†] presented by Mr. N. Lepoidivil, in 1877. [7879.]

Panenka cingulata, sp. nov. Pl. I., Fig. 14.

Description.-Shell of medium size, obovate, ventral border evenly rounded, abrupt in front, produced behind. Surface evenly convex in the median area and near the umbones; concave anteriorly, depressed posteriorly. Beaks oblique, pointing for-Surface ornament consisting of about 26 curved ribs ward. radiating from the umbo, well-rounded, closely set and separated by deep furrows. The ribs are transversely crossed at intervals by the rather deep concentric furrows, which apparently represent distinct stages in the growth of the shell, causing interference with the continuous and even growth of the riblets.

Measurements.-Length, 38 mm.; height about 26 mm.; greatest depth of valve, 5 mm.

Observations.-The regular convexity of the valves, and the rounded ribs render this form casily distinguishable from P. gippslandica, McCoy.

^{*} Syst. Sil. Bohême, Vol. VI., Pt. I., Acephalés, 1881, Pl. 110, Figs. 1-3; Pl. 266,

Figs. I., 4-7. † Proc. Roy. Soc., Vict., Vol. XVI. (new series), Pt. II., 1904, p. 338, Pl. XXXI.,

Horizon and Locality.—Silurian (Yeringian). MacMahon's Creck, Upper Yarra. Coll. by Dept. of Mines (3780) [2263]. Another specimen, probably related to the above species, was presented to the National Museum by Mr. R. Jacob in 1867. This was found at the Caledonian Diggings, One Tree Hill, Christmas Hills, in strata apparently of about the same horizon as that of the type specimen. In this example the shell is higher than the figured type, but this difference may be due to compression; the concentric furrows also are not so well marked. [7880.]

Genus PARACARDIUM, Barrande, 1881.

Paracardium filosum, sp. nov. Pl. I., Figs. 15, 16.

Description.—Shell sub-trigonal, the bcaks prominent, ventral margin rounded and expanded. Surface contour well arehed, especially in the umbonal region and towards the ventral margin. Surface ornament consisting of about 22 fine, flattened riblets, grooved medially. Cardinal line not perfectly preserved, but apparently less extended than in the previous genus.

Affinities.—The small size of the shell, together with the prominent, incurved umbones, and the sub-truncate posterior, show this fossil to belong to the genus *Paracardium*. It closely approaches Barrande's *P. filiferum*^{*} in surface ornament, but differs in the more regular proportion of the fine and coarse riblets. The Bohemian examples occurred in the Silurian (Stage E).

Measurements.—Height, 7 mm.; length, 8 mm.

Horizon and Locality.—Silurian (Yeringian). Starvation Creek, Upper Yarra. Coll. Geol. Surv., Vietoria (3779). [7881.]

Genus PRÆLUCINA, Barrande.

Prælucina ancilla, Barrande. Pl. VI., Figs. 88, 88a.

Prælucina ancilla, Barrande, 1881, Syst. Sil. Bohême, Vol. VI., p. 280, Pl. LXVIII.

Observations.—The occurrence of this species in the palæozoic of Victoria is of some stratigraphic importance, since it is apparently a widely-distributed form, having already been described by Barrande from the lowest bed of the Devonian series in Bohemia, a black limestone (FF_1) resting on Silurian

^{*} Syst. Sil. Bohême, Vol. V1., Pt. 1., 1881, Acéphalés, Pl. LXXV., Figs. II. 1-4.

(Ee₂). Although we have only a mould from a single specimen to judge by, there can be no hesitation in assigning our example to the above species, for it shows the following characters in common with Barrande's figured specimens :—Shell longer than high, sub-oval, truncately rounded in front at the base, boldly curved behind; beaks low, pointed slightly forward, and situated anteriorly. The riblets are numerous (usually about 80), rounded; moderately strong on the basal margin, becoming very fine and almost obsolete towards the umbo. The shell-surface is marked with concentric, inequidistant furrows.

The hinge characters are not shown in any of Barrande's specimens, nor in ours, but in the latter the area on either side of the beaks is marked with several conspicuous short, curved folds or ligamental grooves, more or less parallel with the cardinal border.

Compared with actual Silurian (Stage E in the Bohemian Basin) species of the genus, our specimen differs from the nearest allied form, P. *lustralis*^{*} in its more sharply truncated anterior, and higher shell.

Horizon and Locality.—Silurian (Yeringian). Maindample, near Mansfield. Presented by Mr. Hutchinson, per Rev. R. Thom. [7882.]

Family Ctenodontidæ.

Genus CTENODONTA, Salter, 1851.

It seems convenient to refer the nucnoid shells without ligament-pit (resilifer) to Salter's genus, whilst the subrostrate forms of the same type find a place in *Palæoneilo* of J. Hall. Some authors, as Beushausen, include both the above-named forms in the one genus.

Ctenodonta portlocki, sp. nov., Pl. II. Figs. 17-20.

Description.—Ontline of shell variably elongate-ovate to subquadrate; with moderately high umbones and a prominent cardinal area, the hinge lines sloping away from the umbo. Beaks anterior, the posterior hinge line twice the length of the anterior. Surface of shell concentrically striate, or with shallow concentric grooves.

^{*} Barrande, op. cit., Pl. LXXI., Figs. 1-13.

Measurements-

Ex. 1. Length, 15 mm. Height, 10.5 mm.Ex. 2. Length, 10 mm. Height, 8 mm.Ex. 3. Length, 12.5 mm. Height, 10 mm.

Observations.—The Victorian specimens appear to resemble Portlock's Arca [Ctonodonta] dissimilis* from the Upper Ordovician of Tyrone, Ireland, in some particulars, but differ in having a sloping or Λ -shaped cardinal line. In C. dissimilis the hinge line is straight, and the area conspicuous.

Horizon and Locality.—Silurian (Melbournian); in the mudstone of Sonth Yarra, type presented by Mr. Spry. Silurian (Yeringian); Wilson's Station, Lilydale, presented by Mr. J. T. Jutson; junction of Woori Yallock and Yarra, B 23, Coll. Geol. Surv. Vict. [7883 (type), 7884-6.]

Genus NUCULITES, Conrad, 1841.

[NOTE.—Certain species from Victoria in the National Museum now described for the first time, were labelled as *Cucullella* by McCoy, and this name was used in the notes on the quarter sheets of the Geological Survey of Victoria. Since Conrad's genus *Nuculites* is essentially the same as McCoy's *Cucullella*, and antedates it by some years, it is obviously the correct one for adoption.]

Nuculites maccoyianus, sp. nov., Pl. II., Figs. 21-23.

Description.—Shell elongate-ovate; variable in size, and to some extent in form. Cardinal line sinuously arched, ventral margin gently and evenly curved, rounded off abruptly at the anterior border; posterior extremity rounded, sometimes compressed, narrow and flange-like. Cardinal area having the characteristic taxodont hinge. Surface moderately convex. highest just below the beaks; the latter are usually depressed and situated sub-anteriorly, projecting slightly forward. Each valve carried an anterior buttress or clavicular ridge immediately in front of the umbones, and there is a distinct posterior adductor impression midway between the beaks and the posterior margin. The specimens found are practically in the form of internal casts and moulds, but the latter show indications of a surface ornamentation of concentric rugæ or lines of growth.

^{*} Rep. Geol. Londonderry, 1843, p. 428, Pl. XXXIV., Fig. 5.

Measurements.-Smallest specimens, length, 4.5 mm.; height, 3 mm. A large example, length, 12 mm.; height, 7.5 mm. The largest specimen in the present series has a length of 15 mm.

Affinities.—The Nuculites oblongatus of Conrad* from the Hamilton Group in North America is, in general features, closely comparable with our species, but differs in having a relatively greater length and a straight ventral margin. With regard to the posterior adductor impression nearly always present in the Victorian species, comparison may be made with a similarly marked fossil shell, Nuculites colonicus Reed† from the Bokkeveld beds of Cape Colony.

Horizon and Locality.—Silurian (Melbournian). Very abundant in the ochreous and blue mudstone at the Yarra Improvement Works, S. Yarra, and the Swanston-street sewer near Collins-street; in brown mudstone N. of Yan Yean, Geol. Surv. Vict., coll. B^{b.} 11; and in pale grey mudstone, Merri Creek, Kalkallo, Geol. Surv. Viet., coll. Bb. 3; also Silurian (Yeringian), junction of Woori Yallock and Yarra. Geol. Surv. Vict. B 23. [7887 (type), 7888-9, 969-75.]

Nuculites coarctatus, Phillips, sp. Pl. II., Figs. 24, 25.

Nucula coarctata, Phillips, 1848, Mem. Geol. Surv. Gr. Brit., Vol. II., Pt. I., Palæont. Append., p. 366, Pl. XXII., Figs. 1-4.

Cucullella coarctata, Phill. sp., McCoy, 1852, Brit. Pal. Foss., Pt. II., p. 284.

Observations.-This species was originally described from the Ludlow Rocks of Great Britain, and it is therefore interesting to find it also in the Silurian rocks of Victoria. N. coarctatus is a somewhat variable species, but is distinguished from the allied form N. triqueter, Conrad, from the Hamilton Group of N. America, by the bcaks being less pronounced, and the posterior area not so obliquely produced.

Horizon and Locality .--- Silurian (Melbournian). In the mudstone of S. Yarra, specimen presented by Mr. F. P. Spry; west of Mount Disappointment; coll. Geol. Surv., Vict., Bb. 17. (See note on $\frac{1}{4}$ sheet 3 N.E., "*Cucullella* sp.") [7890-1.]

^{*} J. Hall, Pal. N. York, Vol. V., Pt. I., 1885, Lamellibranchiata 11., p. 324, Pl. XLVII., Figs. 1-12. † Annals S. African Museum, Vol. IV., Pt. VI., No. 11, 1904, p. 259, Pl. XXX11.,

Fig. 1. ⁺ Geol. Surv. New York, Ann. Rept., 1841, p. 50. See also J. Hall, Pal. N. York, 1885, Vol. V., Pt. 1. Lamell. 11., 326, Pl. XLVII., Figs. 17-28, Pl. XCIII., Figs. 8-10.

Nuculites subquadratus, sp. nov. Pl. II., Figs. 26, 27, 27a.

Description .- Shell of medium size, subquadrate in outline, narrower anteriorly; the ventral border broadly curved and truneated towards the postero-cardinal angle. Bcaks rather prominent, situated sub-anteriorly and directed forward. Anterior buttress impression commencing just in front of the beak, curving slightly, and traversing about two-thirds of the distance to the ventral margin. Posterior adductor impression Surface highly convex; median area near the beaks strong. depressed, eurving evenly to the ventral margin, rather steep toward the postero-ventral angle, presenting a decided umbonal slope; depressed immediately below and in front of the beaks. Shell-surface ornamented with closely-set, concentric lines of growth, and crossed by fine striæ, which apparently radiate from the umbo, becoming stronger towards the ventral margin.

Measurements.—(1) Length, 11.5 mm.; height, 9 mm. (2) Length, 6 mm.; height, 5 mm.

Observations.—This species is unusually short, and reminds one of Arca in its squareness. The two specimens figured, although differing somewhat in details, are referred to the same species, as they agree in their essential features. In N. subquadratus we have a surface ornamentation similar to that seen in some of the better-preserved British specimens of N. coarctatus, this feature of the radiating striæ apparently being confined to these two species.

Affinities.—The present species very closely approaches N. nyssa, J. Hall,* from the Hamilton Group of N. America, but the latter form is not marked with radiating striæ, nor is it so quadrate in outline.

Horizon and Locality.—Silurian (Melbournian). North of Yan Yean; coll. Geol. Surv., Vict., B^{b.} 11; west of Mount Disappointment, G.S.V., B^{b.} 17. [7892 (type), 977.]

Nuculites jutsoni, sp. nov. Pl. II., Fig. 28.

Description.—Valves ovately elongate, length nearly twice the height. Ventral margin evenly enrved; cardinal line slightly arehed. Beaks sub-anterior, tunid; anterior extremity broadly rounded and compressed beneath the beaks; posterior extremity narrow, produced, curving upward and forward to meet the cardinal line obtusely. Deepest part of the valve just behind the anterior third. Surface somewhat steeply inclined in front

^{*} Pal. N. York, Vol. V., Pt. I., 1885, Lamell. Il., p. 328, Pl. XLVII., Figs. 29, 30.

and along the cardinal area, boldly arched in the middle, and thence sloping gently to the back and basal margin. A few faint irregular concentric striæ or growth-lines present. Indications of the anterior buttress just below the umbo; this feature is shown more clearly in another specimen collected from the same locality by Mr. F. P. Spry.

Measurements.—Height, 7.5 mm.; length, 11 mm.; depth of valve, about 3 mm.

Affinities.—The nearest form to the above appears to be Nuculites oblongatus, Conrad,* a fossil of the Hamilton Group of N. America, and already compared with our N. maccoyianus. The above species differs, however, from the N. American example in being slightly more convex at the umbones, more strongly curved on the ventral margin, and more attenuated posteriorly. It differs from the previously-described N. maccoyianus in the more forward position of the beaks and the acuter posterior extremity.

Horizon and Locality.—Silurian (? Yeringian), Wandong,† Victoria. Presented by Mr. J. T. Jutson. Also from the same locality, presented by Mr. F. P. Spry. [7893 (type), 7894.]

Family Nuculidæ.

Genus NUCULA, Lamarek, 1799.

Nucula melbournensis, sp. nov. Pl. 11., Figs. 29, 30, 31, 31a, (?)32, (?)32a, (?)33a.

Description.—Shell broadly ovate, ventral margins evenly eonvex; cardinal line oblique, arcuate; anterior end short, obliquely rounded towards the base; posterior end broad and rounded. Beaks prominent, pointing slightly forward, and elosely adpressed. Greatest thickness of valves just below the beaks. Surface sculptured by variees or undulæ at more or less equal intervals. Adductor impressions well-marked on the surface of casts.

Measurements.—Type specimen.—Length, 13.5 mm.; height, 10.5 mm.; width of shell near umbones, 6 mm.

^{*}J. Hall, Pal. N. York, Vol. V., Pt. 1., 1885, Lamell. H., p. 324, Pl. XLVII., Figs. 1-12.

[†] The rock containing the above fossils is a dark brown irregularly bedded sandstone, probably younger than the dark impure limestone with *Dalmanites* found to the westward of the same locality.

Affinities.—This species resembles in outline N. bellistriata, Conrad, sp.,* from the Hamilton Group of N. America, but lacks the fine concentric sculpturing of the surface seen in the latter.

Observations.—N. melbournensis is variable in outline, and although agreeing in general form, a series can be readily collected which shows a regular gradation from narrow-oblong to broadly-ovate, or even sub-orbicular forms. It is abundant in some of the localities around Melbourne, especially in the fine argillaceous shales. So far as we know at present, N. melbour*nensis* is confined to the neighbourhood of Melbourne.

Horizon and Locality.—Silurian (Melbournian). Yarra Improvement Works, S. Yarra; Sewerage Works, Domain road, S. Yarra; Swanston-street Sewer, Melbourne; also a doubtful specimen from Merri Creek, Kalkallo (Kinlochewe). ,Coll. Geol. Surv., Viet., B^{b.} 3. [7895 (type), 7896-8, 985-6.]

Nucula umbonata, sp. nov. Pl. II., Figs. 34, 35.

Description.—Shell sub-trigonal, oblique; strongly convex, especially toward the beaks. Ventral margin gently rounded; anterior border widely curved, sloping steeply and sub-truncated at the junction with the ventral margin; the posterior border is formed by a long curved slope, meeting the ventral margin somewhat abruptly. Beaks not very prominent, incurved, gibbous. Umbonal slope narrowly rounded, extending from the beaks to the postero-ventral margin. Surface of shell marked by several strong concentric varices, between which occur numerous fine growth lines. One specimen shows the ligamentpit (resilifer) very clearly.

Measurements.-Length, 11 mm.; height, 9 mm.; depth of valve, 3.5 mm.

A finities.—Both in the general form of the shell and its surface ornamentation our species shows some relationship with N. varicosa, J. Hall, † a fossil from the Hamilton Group of N. America (N. York State). A marked difference, however, exists between them, in that the Australian species has sub-anterior beaks which are not prominently directed forward.

Horizon and Locality.—Silurian (Melbournian). Type specimen from the Police Paddock, Kilmore; coll. Gcol. Surv., Vict., B^{b.} 22. Also from the south end of the Reservoir, Yan Yean: coll. Geol. Surv., Vict., B^{b.} 14. [7899 (type), 7900.]

^{*} See J. Hall, Pal. N. York, Vol. V., Pt. 1., 1885, Lamellibranchiata II., p. 318, Pl.

Nucula arcæformis, sp. nov. Pl. II., Fig. 36.

Description.-Shell sub-rectangular, oblong; strongly convex toward the beaks, sloping away toward the ventral margin, which is depressed and almost flange-like. Beaks prominent, sub-central, directed slightly forward. Both extremities vertically truncate and only slightly rounded; ventral margin straight. Surface marked by irregular and somewhat coarse undulations or lines of growth, especially conspicuous near the ventral border.

Measurements.—Length, 15 nm.; height, 10 mm.; depth of valve, about 2.5 mm.

A finities.—The shape of the valve in this species is peculiarly rectangular, and not quite comparable with any form hitherto figured, the nearest being Nucula subæqualis, McCoy, sp.,* from the Upper Llandovery beds of the Malverns and Wales. The latter species, however, is much more gibbous in the umbonal area. A fragment of another valve is fortunately found underlying the figured specimen of N. arcæformis, which shows the form of hingement to belong to the genus Nucula.

Horizon and Locality.-Silurian (Melbournian). In the hard black shale of the Domain-road Sewer, and the blue mudstone of the Yarra Impf. Works, S. Yarra (coll. by F. P. Spry). Also from Merri Creek, seet. XXVIII., parish of Merriang, and hills east of Creek; coll. Geol. Surv., Vict., B^{b.} 6. [7901 (type), 7902-6.]

Nucula taylori, sp. nov. Pl. II., Figs. 37, 38.

Description.-Shell small, sub-ovate. Beaks prominent, incurved, sub-acuminate, sub-central. Cardinal line strongly arched. Ventral margin gently and evenly rounded, curving boldly anteriorly, and sharply at the posterior extremity, where it is truncated toward the beaks. A well-marked umbonal slope runs from the beak to the postero-ventral margin. Cardinal area on both sides of beak depressed. Surface smooth, or with a few faint lines of growth.

Measurements .- Length, 6.5 mm.; height, 5 mm.

Affinities.-N. taylori bears some resemblance to Nucula anglica, d'Orbigny, † which ranges from the Caradoc series to the Lower Ludlows in Britain; the chief difference being the greater convexity of our form, especially in the umbonal region.

^{* (}Arca subaqualis) Brit. Pal. Fossils, p. 283, Pl. 1K., Fig. 1. Siluria, 4th ed., Pl.

X., Figs. 7, 8. + Prodr. Pal., p 33, Stage 1, No. 194. Nucula ovalis, Sowerby, Sil. Syst., 1839, p. 600, Pl. V., Fig. 8. Ctenodonta anglica, d'Orb. sp. Siluria, 4th ed., 1867, Pl. XXXIII., Fig. 10.

Observations.—This species is named after Mr. Norman Taylor, who was attached to the Geological Survey of Victoria, and surveyed the district whence the present specimens came.

Horizon and Locality.—Silurian (Melbournian). Broadhurst's Creek, east of Kilmore; coll. Geol. Surv., Vict., B^{b.} 18; also Yarra Impt. Extension, Hoyt's Paddock, S. Yarra. Presented by Mr. F. P. Spry. [7907 (type), 7908.]

Nucula opima, J. Hall, sp., var., australis, nov. Pl. III., Figs. 39, 43.

Cucullæa opima, J. Hall, 1885, Rep. 4th Geol. Distr. N.Y., p. 197, No. 78, Fig. 3 (p. 196).

Nucula randalli, J. Hall, 1885, Palæont. N. York, Vol. V., Pt. I., Lamell. II., p. 315. Pl. XLV., Figs 6, 10, 16, 23, 26, 27; Pl. XCIII., Figs. 1, 3.

Observations.—In the general shape of the valves and their surface ornamentation our Victorian variety agrees fairly closely with the form figured by J. Hall under the names of *Cucullæa opima* and *Nucula randalli*. Hall remarked on the identity of the fossils described under the two above-named species,* but preferred to retain the later name since it had "gone into the literature of the science." The earlier name, however, should undoubtedly be employed, in accordance with accepted rules of nomenclature. The N. American examples were obtained from the Hamilton Group of the State of New York.

The Victorian specimens are much smaller than the N. American, the largest measuring only 13 mm., whilst the average length of J. Hall's examples is about 23 mm. In the Victorian variety there is a greater tendency for the concentric striæ to become fasciculate. Two of our specimens (Pl. III., Figs. 41, 43) show a remarkable gibbosity of the umbonal area.

Horizon and Locality.—Silurian (Melbournian). From the Yarra Improvement works, S. Yarra, presented by Mr. F. P. Spry; also from the coll. Geol. Survey of Victoria, north of Yan Yean, B^{b.} 11; from a shaft of the tunnel in Reservoir, Yan Yean, B^{b.}13; Fraser's, or No. 3, Creek, Springfield, B^{b.} 25. Silurian (Yeringian). About $1\frac{1}{2}$ miles below Simmons' Bridge Hut, on the Yarra; coll. Geol. Surv., Vict., B16. [7909 (type), 7910-13, 965-6.]

^{*} Op. supra. cit., 1885, p. 315, footnote.

Nucula cf. lirata, Conrad sp. Pl. III., Fig. 44.

Nuculites lirata, Conrad, 1842, Journ. Acad. Nat. Sci., Philad., Vol. VIII., p. 250, Pl. 15, Fig. 7.

Nucula lirata, Conrad, sp., J. Hall, 1885, Pal. N. York, Vol. V., Pt. I., Lamell. II., p. 316, Pl. XLV., Figs. 5, 11, 15, 17-22, 24, 25; Pl. XCIII., Fig. 5.

Observations.—Our figured specimen is a crushed valve of a Nucula, showing the ligament-pit and denticulate cardinal area. The strong linæ and the general form of the shell, point to an affinity with the above species, which occurs in the Hamilton Group of N. America.

Horizon and Locality.—Silurian (Melbournian). From the coll. of Geol. Surv. of Vict., Yan Yean, Bb. 14. [7914.]

Nucula lamellata, J. Hall. Pl. III., Figs. 45 (var.), 46.

Nucula lamellata, J. Hall, 1885, Pal. N. York, Vol. V., Pt. I., Lamell. II., p. 320, Pl. XLV., Fig. 13; Pl. L1., Figs. 18-21; Pl. XCIII., Fig. 7.

Observations.—This species of Nucula is of a somewhat different type to the usual forms, particularly in the subquadrate outline, and the sub-central position of the beaks. A connecting link between the sub-ovate forms and this species is exemplified in N. *lirata*, Conrad, sp.*

In nearly all the Victorian specimens before us, represented either as internal impressions or hollow casts, the ligament pit is visible. One of our fossils (Fig. 45) appears to be a short variety of the above species. The specimens referred to by McCoy on quarter sheet 4 S.W., Geol. Surv. Vict. (notes on Bb. 18, 20, and 22), under the MS. name of *Orthonotus subrigidus* are here included under *Nucula lamellata*, J. Hall.

In N. America, N. lamellata is found in the Hamilton and Chemung Groups in the State of New York.

Horizon and Locality.—Silurian (Melbournian). Schist Hill, Merri Creek, coll. Geol. Surv. Vict., $B^{b.}$ 6; south end of Reservoir, Yan Yean, coll. Geol. Surv. Vict., $B^{b.}$ 14; Broadhurst's Creek, east of Kilmore, coll. Geol. Surv. Vict., $B^{b.}$ 18 (short variety); Kilmore creek, north of Special Survey, coll. Geol. Surv. Vict., $B^{b.}$ 20; Police Paddock, Kilmore, coll. Geol. Surv. Vict., $B^{b.}$ 22. Silurian (Yeringian); about $1\frac{1}{2}$ miles below Simmons' Bridge Hut, on the Yarra, coll. Geol. Surv. Vict., B16. [2252, 2243-49.]

Family Ledidæ.

Genus Palæoneilo, J. Hall, 1870.

Palæoneilo victoriæ, sp. nov. Pl. III., Figs. 47-49.

Description.-Shell of variable size, length more than twice the height, rostrate; moderately convex in the umbonal region and the triangular area beneath, the latter bounded by the anterior slope and the posterior umbonal ridge. Cardinal line nearly straight or only slightly arcuate; ventral border subparallel and straight, but narrowing the shell posteriorly, widely rounded anteriorly to meet the cardinal line at an obtuse angle; the hind extremity narrow, with the postero-ventral angle bluntly rounded, curving backward and inward to the cardinal line, which posteriorly forms a salient angle. Escutcheon well marked, the depressed area bounded abruptly by the umbonal ridge. Surface of shell gently convex and sloping anteriorly; towards the ventral margin the surface slopes more steeply, whilst the margin itself, in adult shells, is depressed and flangelike. Beaks sub-central or slightly posterior, prominent, somewhat incurved and depressed, or only moderately inflated. Hinge showing an alternating series of curved bars and sockets. On the cardinal border there is a well-marked groove to receive the external ligament. Surface ornamented with numerous concentric lamellar ridges, between which are several parallel thread-like striæ, whilst, in a very few well-preserved examples, traces of fine lineations radiating from the umbo are seen, especially stronger on the salient edges of the concentric lamellæ.

Measurements.—Type specimen (Pl. III., Fig. 47). Length, 27 mm.; height, 12 mm.; number of concentric lamellæ in the space of 4 mm., measured in median area—7.

A medium-sized example.—Length, 17 mm.; height 7.5 mm.; number of concentric lamellæ in the space of 4 mm. in the median area—9.

A small example.—Length, 13 mm.; height, 6 mm.; number of concentric lamellæ in space of 4 mm.—16.

Observations.—The number of the concentric lamellar ridges to a given width is not a factor of any importance in dealing with this group, so far as the Victorian examples show, and the various graduations in ornament do not allow of even a sub-varietal division of the species. A possible explanation of this varying feature in ornamentation, and one partly borne out by the evidence before us is, that in areas of quiet sedimentation the molluses found time and material for forming a broad varix along the pallial border; whereas in sandy areas or under impure conditions of the water, as, for instance, in the presence of decaying crustacea and cephalopoda, seen in the Domainroad examples, the successive laminæ were laid down closer together, and the shell itself would be proportionately thin and depauperated.

This, together with another newly-described ornate species, *P. producta*, are among the commonest forms of the genus in the Victorian rocks.

Affinities.—P. victoriæ somewhat resembles the type of shell described under the name of P. muta by J. Hall,* from the Hamilton Group of the State of N. York. P. muta differs, however, from our species in having the beaks decidedly anterior, in the extremely lamellose condition of the main concentric striæ, and in the absence of the concavely depressed escutcheon in the posterior region.

Horizon and Locality.—Silurian (Melbournian). From the Yarra Improvement Works, S. Yarra, in blue and yellow shale, common; in the hard, dark shale of the Domain-road Sewerage Works at 103 ft. from surface, presented by Mr. F. P. Spry. In the yellowish sandstone with casts of shells, coll. Geol. Surv. Vict., Moonee Ponds Creek, Flemington; in the brown argillaceous rock of Broadhurst's Creek, east of Kilmore, coll. Geol. Surv. Vict., B^{b.} 18. In the brown argillaceous sandstone of Anderson's Creek, near Warrandyte, coll. Geol. Surv. Vict., B22; in the sandstone of Fraser's, or No. 3, Creek, Springfield, coll. Geol. Surv. Vict., B^{b.} 25. [7915 (type), 7916-7.]

Palæoneilo raricostæ, sp. nov. Pl. III., Fig. 50.

Description.—Shell of variable size, length more than twice the height, elongate-ovate, rostrate. Depressed convex. Umbonal ridge not strongly developed. Anteriorly broad and well-rounded, the margin meeting the cardinal line at an obtuse angle; posteriorly produced and sharply rounded. Cardinal line arcuate, straight between the vertical line and the posterior angle. Beaks depressed. Teeth of hinge characteristic, but comparatively large and few. Greatest convexity of shellsurface just behind the anterior umbonal slope. Shell ornamented with well-marked lamelliform concentric varices, comparatively widely spaced, the area between each being relieved by numerous thread-like striæ.

^{*} Palæont. N. York, Vol. V., Pt. I., 1885, Lamell. II. p. 337, Pl. XLIX., Figs. 25-32.

Measurements.—Type specimen : Length, 21.5 mm.; height, 9 mm.; number of concentric lamellar ridges measured over a width of 4 mm.—5.

Observations.—The above species is recognised by its depressed valves, the somewhat acutely rostrate posterior extremity, and the comparatively wide interspace between the concentric ridges.

Affinities.—This species also shows certain affinities with the previously-mentioned P. muta, J. Hall, from the Hamilton Group of New York State. The rostrate extremity of P.raricostæ and its depressed shape shows it to be specifically distinct.

Horizon and Locality.—Silurian (Yeringian). From the dark mudstone at the junction of the Woori Yallock and the Yarra, coll. Geol. Surv. Vict., B23. In the olive-brown mudstone about $1\frac{1}{2}$ miles below Simmons' Bridge Hut on the Yarra, coll. Geol. Surv. Vict., B16. [7918 (type), 2251.]

Palæoneilo spectabilis, sp. nov. Pl. III., Figs. 51, 52.

Description.—Shell of medium size, elongate ovate, rostrate; strongly convex in the umbonal region. Beaks nearly central, moderately well-inflated and gibbous. Cardinal line arcuate, gently curving to the broad anterior extremity. Ventral border straight, inclining posteriorly towards the cardinal line, and meeting the latter in a somewhat sharp curve. Umbonal slope forming with the median area a sinuous and obtuse ridge. Anterior slope gently convex. Teeth comparatively stout, and not so numerous as usual in this genus; about 10 on the posterior side of the beak. Surface having a series of concentric step-like folds and lamellar ridges, with comparatively fine striæ in the intervals between the ridges.

Measurements.—The type specimen : Length, 28.5 mm.; height, 11.5 mm.; depth of valve, about 4 mm.

Observations.—This species is distinguished from P. victoriæ by its umboual convexity and conspicuously rostrate outline. It is also a much heavier shell, and the groove for the external ligament is more distinctly seen.

Horizon and Locality.—Silurian (Melbournian). In the blue and yellow shale of the Yarra Improvement Works, S. Yarra. Type presented by Mr. F. P. Spry. Also in the finegrained sandstone at Moonee Ponds Creek, Flemington, coll. Geol. Surv. Viet., B 8. [7919 (type), 7920.] Palæoneilo producta, sp. nov. Pl. III., Figs. 53, 53a.

Description .- Shell small, ovate, very long, length more than twice the height; posteriorly attenuate, almost rostrate. Cardinal line only slightly arched, ventral border gently rounded, and curving upward toward the posterior end, then abruptly forward, meeting the cardinal line at an obtuse angle; well-rounded anteriorly, and eurving boldly to the cardinal line. Beaks acuminate and salient, nearly central. Valves depressedeonvex below; highest in the middle and at the umbonal region, sloping steeply towards the front, and gently to the posterior extremity, except where interrupted by the umbonal ridge and sulcus; the latter is rather feebly developed, and is parallel with, and in front of, the posterior umbonal ridge. Shell surface marked with very fine, regularly concentric striæ, about 12 to the millimetre, counted on the middle of the shell below the umbonal inflation.

Measurements.—Type specimen: Length, 15 mm.; height, 6.75 mm.; depth of valve, about 2.5 mm.

The average length of the larger number of specimens found is 11 mm.

Affinities.—This species shows a certain relationship to Palæoneilo elongata, J. Hall,* from the Cheming Group (Upper Devonian) of the States of New York and Pennsylvania. The points of difference, however, are these :—-

The present species has more acuminate beaks.

It is proportionately more elongate.

The eardinal margin is less arcuate.

The surface striæ are finer and more than twice as numerous.

Horizon and Locality.—Silurian (Mclbournian). Common in the blue and brown shale at the Yarra Improvement Works, S. Yarra (type specimen presented by Mr. F. P. Spry). Also from the Domain-road sewer, S. Yarra. In the coll. Geol. Surv. Viet. a single specimen from N. of Yan Yean, B^{b.} 11. [7921 (type), 7922, 1563.]

Palwoneilo ? constricta, Courad sp. Pl. III., Fig. 54.

Nuculites constricta. Conrad. 1842. Journ. Acad. Nat. Sci., Philad., Vol. VIII., p. 249, Pl. XV., Fig. 8.

Palæoneilo constricta, Conrad sp., J. Hall, 1885, Pal. N. York, Vol. V., Pt. I., Lamell. II., p. 333, Pl. XLVIII., Figs. 1-16; Pl. LI., Fig. 17.

^{*} Palæont. N. York, Vol. V., Pt. I., 1885, Lamell. 11., p. 345, Pl. XLVIII., Fig. 39; Pl. XCIII., Fig. 11a.

Observations.—Our figure is drawn from a cast of a nuculoid shell which, by its depressed umbo, apparent absence of a ligament-pit and constricted posterior angle, falls into the genus *Palæoneilo* as defined by J. Hall. The present specimen is exactly comparable in outline with Conrad's figure of *P. constricta*, and it further shows a characteristically large posterior adductor impression. In the absence of external ornament there is some slight doubt as to its specific identity.

This species ranges through the Devonian of North America.

Horizon and Locality.—Silurian (Melbournian). In the shale of the Yarra Improvement Works, S. Yarra. [7923.]

Palconeilo cf. brevis, J. Hall, P. VI., Fig. 55.

Palæoneilo brevis, J. Hall, 1870, Prelim. Notice Lamell. 2, p. 10, Id. 1885, Pal. N. York, Vol. V., Pt. I. Lamell. II. p. 342, Pl. L., Figs. 24-33.

Observations.—Our specimen is comparable with the above form in having a short, ovate valve, ornamented with fine concentric striæ. The posterior margin is not perfect, but the depressed surface in front of the umbonal ridge is sufficient indication of the presence of a constriction on the basal margin of the shell. In the absence of more perfect specimens it will be safer to indicate the species with some reserve. J. Hall's examples were from the Chemung Group (Up. Devonian) of the States of New York and Pennsylvania.

Horizon and Locality.—Silurian (Melbournian). In pale mudstone, Merri Creek, sects. 2 and 3, Kalkallo (Kinlochewe), coll. Geol. Surv. Vict. B^b3. [968.]

Palæoneilo cf. tenuistriata, J. Hall, Pl. III., Fig. 56.

Palæoncilo tenuistriata, J. Hall, 1885, Pal. N. York, Vol. V., Pt. I. Lamell. II., p. 336, Pl. XLIX., Figs. 1-12, 14; Pl. XCIII., Fig. 13.

Observations.—Our figure is taken from a wax squeeze of a mould of the external surface of shell. In the regularly and finely striate surface, and the obovate form of the valve it can be closely compared with J. Hall's species cited above. The strongest points of difference are, the obsolescence of the posteroumbonal sulcus in our form, and the central position of the beaks, although one example figured by Hall approaches ours

very closely in this respect. The Victorian specimen may also be compared with P. fecunda, J. Hall,* although that species has a marked depression in front of the umbonal ridge.

P. tenuistriata occurs in the Hamilton Group in the States of New York and Pennsylvania.

Horizon and Locality.—Silurian (Melbournian). In the whitish mudstone of Merri Creek, Sects. 2 and 3, Kalkallo, coll. Geol. Surv. Vict. B^b 3. [967.]

Family Parallelodontidæ.

Genus PARALLELODON, Meek and Worthen, 1866.

Parallelodon spryi, sp. nov. Plate I., Fig. 3.

Description.-Shell of medium size, subovate; cardinal line nearly straight, meeting the posterior border almost at right angles, but slightly upturned; ventral border convex, narrower anteriorly, and broadly eurved posteriorly. Median area swollen, rising prominently towards the beaks, which are situated sub-anteriorly; posterior region compressed. Cardinal area exposed in the type specimen, showing what appears to be the extremity of a series of about six parallel and slightly oblique hinge-teeth. Surface of valves grooved concentrically, the highest part of the ridges being obliquely striated, the striæ radiating from the beaks. Indications present of a large anterior muscle impression situated close to the cardinal area.

Measurements.--Length, about 26 mm.; height, 17 mm.; thickness of entire shell, 8 mm.

Observations.—The presence of a parallel series of anterior teeth points to relationship with Parallelodon, sensu stricto. The genus Macrodon, Lycett, 1845 (nom. emend. Macrodus, Beushausen, 1895)† is closely allied, and is regarded by Dall‡ as synonymous. The latter genus differs in some slight respects, such as the obliquity of the anterior teeth. Should both types prove to be congeneric, the former name will stand, since the latter had been used by J. Müller for a genus of fishes, whilst Beushausen's name is of much more recent date.

^{*}Tom. supra cit., p. 336, Pl. XLIX., Figs. 13, 15-24. + Abhandl. von Preuss. Geol. Landesanst., N. F. Heft. XVII. p. 36. + Text-book of Palæontology, Zutel-Eastman, 1900, p. 364.

Affinities.—Both Macrodon hamiltoniæ, J. Hall, of the Hamilton Group of N. America* and Macrodus villmarensis, Beushausen, from the upper beds of the Middle Devonian of the Rhine area† bear a general resemblance to our species, but in many points of detail they are quite distinct, lacking the boldly curving ventral margin, and strong compression of the postcrior region of the shell seen in the Australian species.

Horizon and Locality.—Silurian (Yeringian), Wandong, Victoria; in yellow sandstone. Type specimen collected and presented by Mr. F. P. Spry, after whom the species is named. [7950.]

Parallelodon æqualis, sp. nov. Plate IV., Fig. 57.

Description.—Shell small, elongate oval, rounded and constricted in front, broader and truncated behind, with a sharp umbonal ridge extending from the umbo to the postero-ventral margin. Beaks sub-anterior, or nearly central, inflated and directed forward. Cardinal line straight; ventral border slightly curved and approximately parallel with the hingeline. Three posterior, oblique, lateral teeth visible behind the beaks, and close to the cardinal border.

Measurements.-Length, 12 mm.; height, 7.5 mm.; depth of valve, 2.5 mm.

Observations.—The above species belongs to a type of shell of which the "Arca scitula" of McCoy[‡] is an example. That species differs from ours in the more extended posterior, and in the strong concentric surface ornament; MeCoy's species may, however, eventually prove to be more nearly related to the North American Devonian types of this genus.

Horizon and Locality.—Silurian (Melbournian). In brown mudstone, Yarra Improvement Works, S. Yarra. Presented by Mr. F. P. Spry. [7924.]

? Parallelodon kilmoriensis, sp. nov. Pl. IV., Fig. 58, ? fig. 59.

Description.—Shell small, rhomboid, sub-circular; length a little more than the height. Ventral margin boldly rounded; both extremities broad, the anterior short and truneate, the posterior margin curving upward and forward to meet the cardinal line. Beaks prominent, slightly anterior, pointing

^{*}Prelim. Notice, Lamelli., 2, p. 13, 1870. See also J. Hall, Palæont. New York, Vol. V., Pt. I. Lamellibranchiata, II., 1885, p. 349, Pl. LI., Figs. 1, 7, 9, 10. † Abhandl. von. Preuss. Landesanst., N. F. Heft., XVII., 1895, p. 38, Pl. IV., Fig. 2.

Fig. 2. ‡ Synopsis of the Silurian Fossils of Ireland, 1846, p. 20, Pl. II., Fig. 6.

forward and inward, umbonal area triangular, with a slight vertical depression from the beak towards the ventral margin. Cardinal line long and straight; eardinal area compressed in front and behind. Surface marked with fine concentric lines of growth, which become lamellose in the cardinal area.

Measurements.-Length, 16 mm.; height, 14 mm.; depth of valve, 3.5 mm.

Observations.—This species is referred to the genus Parallelodon with some reservation, since the hinge structure is obseure. The evidence tends, however, in the direction of this genus, for the beaks are not closely adpressed, and the cardinal area is lamellose, as in typical forms of Parallelodon, pointing to the former presence of an external and amphidetie ligament.

The specimen figured on Pl. VI., Fig. 4, although at first suggestive of *Tellinopsis*, is apparently referable to this species. possessing the lamellose eardinal area and traces of teeth.

Horizon and Locality.—Silurian (Melbournian). Coll. of the Geol. Surv. Viet. in the Nat. Museum; Police paddoek, Kilmore, B^{b.} 22. Also a doubtful example from Swanston-street sewer, Melbourne. [7925 (type), 7926.]

Family Pterineidæ.

Genus PTERINEA, Goldfuss, 1832.

Pterinea lineata, Goldfuss. Pl. IV., Fig. 60.

Pterinea lineata, Goldfuss, 1837, Petrefactiæ Germaniæ, Vol. II., p. 135, Pl. CXIX., Figs. 6 a-c.

cf. Ambonychia tatei, Cresswell, 1893, Proe. Roy. Soc. Vict., Vol. V., N.S., p. 44, Pl. IX., Fig. 8.

Observations.—There is very little doubt that the imperfect valve figured under the name of Ambonychia tatei by the Rev. A. W. Cresswell 1s an example of Pterinea lineata, Goldfuss. Fragments of the above form are fairly common at some Veringian localities east of Melbourne, and it seems to be a characteristic form in the uppermost Silurian beds in Vietoria.

In Britain, this species was recorded by McCoy from the Ludlow beds; in Germany it is a well-known Devonian fossil.

Horizon and Locality.—Silurian (Yeringian). ? Lilydale (Rev. A. W. Cresswell); north of Lilydale, in mudstone, presented by the Rev. A. W. Cresswell; and Croydon, near Lilydale, in mudstone, presented by Mr. Thos. Warr. [7927, 2269 (type of "A. tatei")].

? Pterinea tenuistriata, McCoy. Pl. IV., Fig 61.

Pterinea tenuistriata, McCoy, 1852, Brit. Pal. Foss., p. 263, Pl. 1 I., Fig. 4.

Observations.—The Victorian example shows very little difference from McCoy's figured specimen; the chief distinction being the acute form of the ears, a character which is not sufficiently important to justify its separation from the British species. Were there other specimens for comparison it is probable that we should find more typical examples amongst them. The general form and surface ornament is similar to the British species. It has been recorded in Britain from the Wenlock and the Lower and Upper Ludlows. This species is doubtfully referred to the genus *Pterinea*, as further examples may show that both McCoy's and our specimens are really referable to *Actinopteria*.

Horizon and Locality.—Silurian (Melbournian). Yarra Improvement Works, S. Yarra. Presented by Mr. F. P. Spry. [7928-29.]

Genus ACTINODESMA, Sandberger, 1850.

Actinodesma cf. ampliata, Phillips, sp. Plate VI., Fig. 87.

Avicula ampliata, Phillips, 1848, Mem. Gcol. Surv. Gt. Brit., Vol. 2, Pt. 1, p. 367, Pl. XXIII., Fig. 1.

Pterinea ampliata, Phillips, sp., de Koninck, 1876, Foss. Pal. Nouv.-Galles du Sud, Pt. 1, p. 37.

Observations.—A somewhat imperfect value of a Pterinealike shell which occurs in the present series is, with very little doubt, referable to the above genus. It is most closely allied to Phillips' species above-mentioned, both in form and ornament, which fossil was originally described from the Upper Ludlow of Llangadoc in Wales.

De Koninck has recorded this species from Silurian rocks at Dangelong, Cooma District, New South Wales.

Comparison may also be made with J. Hall's "*Glypto*desma" erectum,* from the Hamilton Group of N. America. This shell, however, is longer on the ventral margin, and the valve is not so strongly convex.

^{*} Pal. N. York, Vol. V., Pt. I., 1884, Lamell., I., p. 153, Pl. XI., Figs. 1-10; Pl. XII., Figs. 1-3, 5-9; Pl. XIII., Figs. 1-4, 12-15; Pl. XXV., Figs. 14-17; Pl. LXXXVI., Figs. 1-8; Pl. LXXXVII., Figs. 1-3.

Our fossil, which is the impression of the interior of a left valve, shows the presence of transverse striæ on the cardinal line.

Horizon and Locality.—Silurian (Yeringian). North of Lilydale; presented by the Rev. A. W. Cresswell, M.A. [2267.]

Family Lunulicardiidæ.

Genus LUNULICARDIUM, Münster, 1840.

Lunulicardium antistriatum, sp. nov. Pl. V., Figs. 62, 63, 63a-64, 65 (juv.).

Description.—Shell vertically sub-elliptical to sub-circular, somewhat oblique; generally highly convex. Beaks prominent, sub-anterior, incurved, with an external ligamental groove situated in front of the beak. Anterior border narrow; posterior broad, gently curved and sub-truncate. Surface marked concentrically with coarse rugæ, and radially striated, bearing numerous fine riblets, sometimes showing a granulose ornamentation when magnified.

Measurements.—A typical left valve. Height, 36 mm.; length, 30 mm.; depth of valve, 7 mm. Right valve of a long variety—height, 18 mm.; length, 21 mm.; depth of valve 6 mm.

Observations.-The above fossils, from the uppermost beds of the Victorian Silurian, at first glance present little difference from those figured under the name of ? Cardium striatum by Sowerby.* A minute inspection of a fairly long series of Australian specimens shows, however, that, although closely related to Sowerby's species, their costulæ are less numerous and more distinctly medially grooved, especially towards the ventral margin of the shell, and also that the concentric folds are much more pronounced. Our species is more oblique than that figured by Sowerby, and in this respect they agree more closely with the variety mentioned by that author, from Brindgwood Chace (loc. cit., p. 614). A specimen of the Dudley shell in the National Museum collection shows the multistriate character of the external surface very clearly, and that the riblets or striæ tend to become medially grooved near the ventral margin. The related British species ranges from the Bala beds to the Lower Ludlow.

^{*} In Murchison's Silurian System, 1839, Pt. II., p. 614, Pl. VI., Fig. 2. Cardiola striata, Sow. sp., Etheridge, 1888, Foss. Brit. Ids., Vol. I., Palæozoic, p. 102.

From the Tentaculite slates (G^2) of Bohemia, Barrande has described *Lnnulicardium granulosum*, which, although a more depressed shell, is closely related to our species, more especially in the granulose ornament of the shell surface.*

In the shaly mudstone from the mouth of Starvation Creek there also occur numerous small bivalves (Figs. 64, 65), which, on first examination, might reasonably be mistaken for a species of Vlasta; in its superficial character and general form, however, it corresponds very closely to the prodissoconch and early dissoconch stages of Lunulicardium antistriatum. In connexion with these specimens it is interesting to compare the figure of ? Vlasta, sp., figured by Mr. F. R. C. Reed from the Upper Silurian beds of Zebingyi, Burma.[†]

Horizon and Locality.—Silurian (Yeringian). Common in the blue slates and shales of McMahon's Creek, Upper Yarra, Dept. of Mines coll. (3778); Reefton, near Warburton, Dept. of Mines coll. (3432, 3434).[±]

The apparently young examples, or micromorphs of the present species occur at Mount Matlock, associated with Tentaculites matlockiensis, Chapm., specimens presented to the Museum by N. Lepoidivil, Esq., in 1877; and from the mouth of Starvation Creek, coll. Dept. Mines, Vict. (3368). § [2257 (type), 2255, 2260-61.7

Family Ambonychiidæ.

Genus Ambonychia, J. Hall, 1847.

Ambonychia acuticostata, McCoy, Pl. IV., Fig. 66.

? Ambonychia acuticostata, McCoy, 1852, Brit. Pal. Foss., p. 264, Pl. 1K., Figs. 16, 16a.

Observations .- This is a sub-trigonal or sub-ovate shell, which in its general form and ornamentation closely resembles McCoy's species from the Wenlock and Lower Ludlow Beds of Wales. Our specimen shows a less distinct costation on the umbonal part of the shell, but this may be due to imperfect

^{*}Syst. Sil. Bohem., Vol. VI., Pt. I., Pl. 192, Figs. 6-10. + Palæontologia Indica, N.S., Vol. II., Mem. 3, 1906, p. 119, Pl. VI., f. 37. ‡See Prog. Rep. No. IV., 1877, Geol. Surv. Vict., pp. 156, 157, where the late Sir F. McCoy indicated their age to be Upper Silurian (Ludlow). §See tom. supra cit., p. 156, where McCoy refers to these specimens as "a small Aviculoid shell allied to Ambonychia (new species)."

preservation, as it seems to have been partly decorticated. The tegulate ornament on the sharp costæ towards the base of the shell appears exactly as shown in McCoy's drawing. There seems to be no reason for doubting the generic affinity of this species, although queried by McCoy. In his Fossils of the British Islands, Robt. Etheridge refers* to the genus without a query, but misquotes the specific name as "acuticosta."

Horizon and Locality.—Silurian (Yeringian). Cave Hill, Lilydale. Collected by the author. [2268.]

Genus Mytilarca, J. Hall, 1873.

Mytilarca acutirostris, sp. nov. Pl. IV., Fig. 67.

Description.--(Cast). Small, ovate, sub-trigonal; length slightly less than the height. Anterior and basal margins curved and meeting almost at right angles; posterior margin truneate and broadly curved. Beaks acuminate, curving sharply forward. Cardinal grooves present on the anterior and posterior ligamental areas. An anterior umbonal ridge passing immediately below the beaks to the ventral margin. Highest part of valve just behind this ridge. Surface of shell gently eurving from the beaks to the base and truncated posterior margin, steeply falling to the anterior border, where it is depressed, and continued so along the base. Inner surface markings consisting of numerous, indistinct, concentric growth lines seen as shallow sulei.

Measurements.—Length, 9 mm.; height, 10.5 mm.

Affinities.-The present species differs from Mytilarca ["Cardium"] trigona, Goldfuss sp.† in having the beaks more incurved, and a more rounded basal margin. Another species which seems to bear some relation towards ours is Salter's Mytilarca ["Mytilus"] chemungensis (non Conrad), from the Wenlock Shale of Usk, Wales.[‡] This is, however, a more generally elongate form.

Horizon and Locality.-Silurian (Yeringian). Coll. Geol. Surv. Vict., from junction of the Woori Yallock and Yarra, B 23. [7930.]

^{*} Vol. 1., 1888, p. 99. + Petrefactiæ Germaniæ, Vol. II., 1837, p. 215, Pl. CXLII., Figs. 8a-c. ‡ Mem. Geol. Surv. Gr. Brit., Vol. II., Pt. I., 1848, p. 365, Pl. XX., Figs. 10, 11.

Family Conocardiidæ.

Genus Conocardium, Brown, 1835.

Conocardium bellulum, Cresswell, sp.

Pleurorhynchus bellulus, Cresswell, 1893, Proc. Roy. Soc. Vict., Vol. V., N.S. p. 43, Pl. IX., Fig. 6.

Observations.—This species is distinguished from the rarer form which accompanies it, by the more numerous costæ, which are typically lamellated or even squamose, by the greater obliquity of the umbonal ridge, and by its generally smaller size.

A ffinities.—The nearest described form to C. bellulum is Salter's species C. dipterum* from the Upper Ordovician (Bala beds) of Ayrshire, Scotland. In this species, however, the umbonal ridge and the costæ are not so oblique nor so strongly curved.

C. bellulum also shows some alliance with Conocardium cuneus, Conrad sp. var. nasuta, J. Hall,[†] a fossil which occurs in the Helderberg series of New York State.

Horizon and Locality.—Silurian (Yeringian). The type specimen was found by the Rev. A. W. Cresswell at Cave Hill, Lilydalc. It is also an abundant species in the dark-blue limestone of Deep Creek, a tributary of the Thomson River, Gippsland, 7 miles N. of Walhalla. Specimens from the latter locality were presented to the National Muscum by Mr. Cresswell. In the Geol. Surv. Coll. from the junction of the Woori Yallock and Yarra, B 23, we have a single specimen in mudstone, which is also referable to the above species. [911 (type), 2343-51, 7932.]

Conocardium costatum, Cresswell sp.

Pleurorhynchus costatus, Cresswell, 1893, Proc. R. Soc., Vic., Vol. V. N.S., p. 43, Pl. IX., Fig. 5.

Horizon and Locality.—Silurian (Melbournian); a slightly crushed and otherwise imperfect specimen from the Domainroad sewer is here doubtfully referred to the above species.— Presented by Mr. F. P. Spry.

Silurian (Yeringian). The type specimen came from Cave Hill, Lilydale, and there is also another specimen from the same locality in the National Museum collection. [910 (type), 1086, 7931.]

* In Murchison's Siluria, 1859, 3rd ed., p. 214, Fossils 36, Fig. 7 (Pleurorhynchus dipterus). + Pal. N. York, Vol. V., Pt. I., 1885, Lamell, II., p. 410, Pl. LXVII., Figs. 12-20.

Family Pteriidæ.

Genus Actinopteria, J. Hall, 1883.

Actinopteria texturata, Phillips sp., Plate IV., Figs. 68, 68A.

Avicula texturata, Phillips, 1841, Palæozoic Fossils of Cornwall, W. Devon and Somerset, p. 51, Pl. XXIII., Figs. 87a, b.

Pterinæa texturata, Phill. sp., R. Etheridge, 1888, Foss. Brit. Islands, Vol. I., p. 159.

Actinopteria texturata, Phill. sp., Whidborne, 1892, Devonian Fauna (Pal. Soc. Mon.), p. 74, Pl. IX., Figs. 2, 2A, 3, 3A, 5-7.

Observations.—This is an oblique shell with an unusually deep left valve. The ornament is very distinct from the usual type in this genus, consisting of a series of rounded radial riblets crossed at varying intervals by moderately thin undulating laminæ, and this gives to the shell-surface a woven appearance. The only difference between our form and already described specimens is the convexity of the posterior wing of the left valve, which, however, seems to be a minor character. An extraordinarily large specimen, which may belong to this species, occurs in the present series; this specimen shows a tendency in the gerontic stage to throw off irregular concentric laminæ on the shell-surfacc, instead of regular, rounded threads, whilst the radii become almost obsolete towards the ventral margin.

The previously-recorded examples of *Actinopteria texturata* were from the Devonian, of Devonshire, England; the occurrence of Victorian specimens thus extends its range both from a geographical and geological point of view.

This figured specimen is probably that referred to by Mr. Cresswell as "*Pterinæa sub-falcata*, or an allied species."* It differs from Conrad's *sub-falcata* in the character of the ribs, which in that species are not crossed by intermediate threads.

Measurements.—Spec. a (figured).—

Height, 23 mm.; length, 19 mm.; dcpth of valve, 5 mm. Spec. b (! texturata)—

Height, about 53 mm.; length, about 46 mm.; depth of valve, about 16 mm.

^{*} Proc R. Soc., Vict., Vol. VI., N.S., 1894, p. 156.

Horizon and Locality.—Silurian (Yeringian). The figured specimen is from the mudstone N. of Lilydale; the large example is from the limestone of Cave Hill, Lilydale. Both specimens were collected by the Rev. A. W. Cresswell, M.A. [2264, 2270.]

Actinopteria boydi, Conrad sp., Plate IV., Fig. 69, Pl. V., 70.

Avicula boydii, Conrad, 1842, Journ. Acad. Nat. Sci., Philad., Vol. VIII., p. 237, Pl. XII., Fig. 4.

Pterinea boydi, Conrad sp., McCoy, 1852, Brit. Pal. Foss., p. 259.

Actinopteria boydi, Conrad sp., J. Hall, 1884, Pal., N. York, Vol. V., Pt. I., Lamell. I., p. 113, Pl. XIX., Figs. 2-24; Pl. LXXXIV., Figs. 16, 17.

Observations.—This very handsome species, although variable, is sufficiently distinguished by its characteristic radial and concentric ornament; the concentric laminæ are undulose and concave between the rays, meeting the latter in a more or less sharp point. The cdges of the concentric lamellæ are often so pronounced as to give rise to a series of scalloped frills. The areas cut off by the concentric lamellæ are usually much higher than broad.

This species occurs in the Upper Ludlow in Britain, at Kendal, in Westmoreland. In N. America it is abundant in the shales of the Hamilton Group in New York State.

Horizon and Locality.—Silurian (Yeringian). In mudstone from Wilson's, near Lilydale, presented by Mr. J. T. Jutson. Also from a shallow well at Croydon, presented by Mr. Thos. Warr. [7933-35.]

Actinopteria asperula, McCoy sp., var. croydonensis, nov., Plate V., Fig. 71.

Observations.—This variety is distinguished from the type species described by McCoy,* by its shorter form and fewer ribs, the latter numbering about 22 on the body of the shell in the Victorian variety. The essential characters of our shell, so far as they can be made out, are, with the above exceptions, the same as those of the specific form. McCoy's species was recorded from the Caradoc series of Radnorshire, Wales.

Horizon and Locality.—Silurian (Yeringian). In the yellow mudstone from a shallow well near Kilsyth Post Office, Croydon, near Lilydale. Presented by Mr. Thos. Warr. [7936.]

^{*} Pterinea? asperula, Ann. Mag. Nat. Hist., 2nd ser., Vol. VII.. 1851, p. 60. Brit. Pal. Foss., Pt. II., 1852, p. 250. Pl. II., Fig 5.

Actinopteria cf. sowerbii, McCoy, sp. Pl. V., Fig. 72. Avicula reticulata, Sowerby (non Hisinger, non Goldfuss), 1839, in Murchison's Silurian System, p. 614, Pl. VI., Fig. 3.

Pterinea sowerbii, McCoy, 1852, Brit. Pal. Foss, p. 263.

Observations.—The Victorian specimen is represented by an imperfect mould of the shell, and a wax impression of this shows it to be closely allied to the above-named species. The ornament of lamellated concentric folds, and the interrupted radii, together help to support this identification. Until better specimens have been discovered, however, it is safer merely to point out its relationship with the British fossil, which has been recorded as ranging from the Upper Llandovery to the Aymestry Limestone.

There is another species to which our shell bears some resemblance, namely, "Pterinea" lamellosa, Goldfuss,* but the radial ornament of the latter is much more strongly pronounced than in our specimen. Goldfuss' species is a typically Devonian shell, and has only been doubtfully recorded from the Wenlock shale and limestone in Britain.[†]

Horizon and Locality .- Silurian (Yeringian). Reefton, Warburton, Upper Yarra; coll. Geol. Surv. Vict. (spec. 3431). [7937.]

Actinopteria heathcotiensis, sp. nov. Pl. V., Fig. 73.

Description.-Left valve obliquely extended to the posterior angle; umbo sub-anterior, rather prominent. Anterior ala (?) small, posterior triangular, inflated in the central area; the longest side adjoining the posterior slope and extending halfway down the posterior margin. Anterior extremity narrow, the border curving obliquely round the ventral to the posterior margin, which is greatly produced, meeting the border of the posterior slope at a blunt angle. Posterior slope distinctly hollowed. Surface of shell evenly and gently convex from the middle of the umbonal area to the posterior corner, and more strongly convex from the umbo to the ventral margin. The shell is concentrically sulcose and striated, the striæ turning up at an acute angle on the posterior wing. Traces of radial striæ from the umbo to the ventral border. A salient feature of this species is the strongly convex ventral margin.

Measurements.-Height, 46 mm.; length, 65 mm.; depth of valve, 8 mm.

^{*} Petrefactiæ Germaniæ, 1837, p. 136, Pl. CXX., Figs. 1a, b. + R. Etheridge, Brit. Pal. Foss., Vol. 1., 1888, p. 100 [recorded in error as Pterinea laminosa, Goldf.].

Affinities .- Our species appears to be closely allied to Whidborne's Actinopteria hirundella*, from the Devonian of Lummaton, Devonshire. The latter species differs in the more forward position of the beaks, and in the straight posterior slope behind the umbones. Another species having the same type of shell is "Pterinea" ventricosa, Goldfuss.†

Horizon and Locality.-Silurian (Mclbournian). East of Heathcote; coll. Geol. Surv. Vict. [7938.]

Genus Leiopteria, J. Hall, 1883.

Leiopteria cf. oweni, J. Hall. Plate V., Figs. 74, 74a.

Leiopteria oweni, J. Hall, 1884, Pal. New York, Vol. V., Pt. 1., Lamell. I., p. 170, Pl. XX., Fig. 10.

Observations.—The Victorian specimen is represented as a fairly complete cast in mudstone. So far as can be seen, it resembles the above species in its outline, and details of surface markings, such as the undulose growth lines and faint and comparatively widely-spaced radii. Hall's specimens came from the Hamilton Group of New York State.

Mr. R. Etheridge, jun., has described a species probably referable to this genus under the name of Leiopteria? australist, from the Carboniferous, near West Maitland, New South Wales. Our species could scarcely be compared with the former, which has a shorter hinge-line, and consequently smaller postcrior wing, whilst in outline it differs considerably, being altogether a higher shell. There are, moreover, no traces of radii in Etheridge's species.

Horizon and Locality.—Silurian (Yeringian). Kilsyth, Croydon; presented by Mr. Thos. Warr. [7939.]

Family Pectinidæ.

Genus Aviculopecten, McCoy, 1852.

Aviculopecten spryi, sp. nov. Pl. V., Fig. 75.

Description.-Shell small, sub-orbicular; ventral border almost circular; narrow at cardinal arca, hinge-line short, ears well defined. Umbo fairly conspicuous. Surface broken by 20 grooves, the intermediate areas forming depressed convex ribs with a strong median striation and fainter lateral striæ.

^{*} Pal. Soc. Mon., Vol. XLVI., 1892, Devonian Fauna of the S. of England, p. 67,
Pl. VI., Figs. 5, 6; Pl. VII., Fig. 4.
+ Petrefactiæ Germaniæ, Vol. II., 1837, p. 134, Pl. CXIX., Fig. 2.
‡ Records Geol. Surv. N.S.W., Vol. V., Pt. IV., 1898, p. 178, Pl. XIX., Fig. 19.

The original is an impression of a left valve in blue mudstone, and the drawing has been made from a well-defined cast in wax.

Observations.—The above fossil is a typical Aviculopecten, in accordance with the emended definition of the genus given by J. Hall,* since it has a short hinge-line and well-defined ears.

Horizon and Locality.—Silurian (Melbournian). Yarra Improvement Works, S. Yarra; presented by Mr. F. P. Spry. [7940.]

Family Modiolopsidæ.

Genus Modiolopsis, J. Hall, 1847.

Modiolopsis melbournensis, sp. nov., Pl. V., Figs. 76, 76a.

Description .- Shell small, sub-quadrate, elongate, compressed posteriorly; length rather less than twice the height. Cardinal line nearly straight; ventral margin parallel. Anterior extremity narrowly rounded, and incurved under the prominent sub-anterior beaks. Posterior extremity broadly rounded, and meeting the hinge-line at an obtuse angle. Umbonal ridge extending from the beaks to near the posteroventral angle. Greatest convexity of surface in the umbonal region; ventral area somewhat depressed. Surface marked by fine, irregularly concentrie growth-lines.

Measurements .- Length, 16 mm.; height, 9 mm.

Affinities .- A form nearly allied to the above is Modiolopsis solenoides, Sowerby, sp.†, from the Upper Ludlow, near Bridgenorth, Eugland. It differs from our species, however, in its greater compression, less prominent beaks, and in having a broad median depression in the ventral region.

Horizon and Locality.-Silurian (Melbournian). Yarra Improvement Works, S. Yarra. [7941.]

Modiolopsis complanata, Sowerby, sp. Pl. V., Fig. 77.

Pullastra complanata, Sowerby, 1839, in Murchison's Silurian System, p. 609, Pl. V., Fig. 7.

Modiolopsis complanata, Sow. sp., McCoy, 1852, Brit. Pal. Foss., p. 266.

* Pal. N. York, Vol. V., Pt. I., 1884, Lamell. I., p. XII. + Siluria, 3rd ed., 1850, Pl. 23, Fig. 9 ["Orthonota (?Cypricardia) solenoides"].

Observations.—The Middle Devonian fossil identified by J. Phillips* as ? Pullastra complanata, Sowerby, is distinct from the Silurian fossil, and is not related to *Modiotopsis*, since the posterior cardinal area is not compressed nor expanded, whilst the beaks are not situated so far forward. The Victorian specimen agrees in almost every detail with Sowerby's species, which in Great Britain occurs in the Wenlock, the Upper Ludlow, and the Tilestone Series.

Measurements.—The Victorian specimen has a length of 18.5 mm.; height, 11 mm.

Horizon and Locality.—Silurian (Melbournian). This striking species was found by Mr. F. P. Spry in the blue mudstone of the Yarra Improvement Works, S. Yarra, and presented by him to the National Museum. [7942.]

Modiolopsis nasuta, Conrad sp., var. australis, nov. Plate VI., Fig. 78.

References to type form—

Cypricardites nasuta, Conrad, 1841, Ann. Rep., p. 52.

Cypricardites nasuta, Emmons, 1842, Geol. Rep., p. 403, Fig. 4.

Modiolopsis nasuta, Conrad sp., J. Hall, 1847, Pal. N. York, p. 159, Pl. XXV., Fig. 7.

Orthonotus nasutus, Conrad sp., McCoy, 1852, Brit. Pal. Foss., p. 275, Pl. 1 I., Fig. 23.

Orthonota nasuta, Conrad sp., Salter, 1859, in Murchison's Siluria, 3rd ed., p. 74, fossils 12, Fig. 12. Etheridge, 1888, Foss. Brit. Ids., Vol. I., Palæozoic, p. 108.

Observations.—Those elongate and modioliform shells which have no sharp posterior umbonal ridge, and in which the cardinal line is more or less curved, may be justifiably separated from the genus Orthonota as now understood, and placed with Modiolopsis (as restricted by McCoy).† The above shell is an example of such, which, although not so strongly arched in the umbonal region, yet seems to possess all the essential characters of Hall's genus.

It is interesting to note that the specific form is widely distributed, and there seems no reason to doubt that the Australian example is generally comparable with both the N.

+ Brit. Pal. Foss., p. 265.

^{*} Pal. Foss. Devon and Cornwall, 1841, p. 35, Pl. 17, Fig. 56.

American and British specimens. The previously-recorded horizons for the specific form are at the top of the Ordovician (Hudson River Group and the Caradoc series).

The present variety is distinguished from the type species by its shorter and stouter form, and less pronounced nasute anterior extremity.

Horizon and Locality.—Silurian (Melbournian). In the hard black shale, Domain-road, S. Yarra; collected and presented by Mr. F. P. Spry. [7943.]

Genus Glossites, J. Hall, 1885.

Glossites victoriæ, sp. nov. Plate VI., Fig. 79.

Description.—Shell small, compressed, elongate ovate, narrow in front, broad behind. Hinge line slightly curved. Beaks sub-anterior, depressed. Posterior margin strongly curved; ventral margin gently curved and truncately rounded at the anterior extremity. Umbonal convexity gradually becoming more depressed on approaching the postero-ventral margin. Shell texture thin; surface concentrically wrinkled with irregular lines of growth.

Measurements.—Height, 9.5 mm.; length, 16.5 mm.; depth of valve at umbo, 3 mm.

A ffinities.—The only form of this genus with which the above species can be at all closely compared is G. depressus, J. Hall,* from the Cheming Group of Ithaca and Elmira in the State of New York. That species, however, has a more generally depressed shell, and the beaks are more acute.

Horizon and Locality.—Silurian (Yeringian). Croydon, near Lilydale; presented by Mr. Thos. Warr. [7944.]

Genns Goniophora, Phillips, 1848.

Goniophora australis, sp. nov. Pl. VI., Fig. 80.

Description.—Shell sub-ovate, clongate; length about twice the height. Beaks large and anterior, strongly incurved toward the ventral margin. Anterior extremity of the shell narrow, very broad behind. Umbonal ridge prominent and sharp (in the type-specimen the posterior extremity of the shell is bent forward against the umbonal ridge). Basal edge sinuonsly curved; rising up to, and terminating just below, the beaks, at a sharp angle. Surface ornamented with numerous bifurcating lines of growth.

^{*} Pal. N. York, 1885, Vol. V., Pt. I., Lamell. II., p. 496, Pl. XL., Figs. 15, 17; Pl. XCVI., Fig. 12.

Measurements.-Length, about 23 mm.; height, 10.5 mm. Observations.-This form at once reminds one of G. cymbæformis, Sow. sp.*, which ranges throughout the Silurian in the British Isles. That species, however, is not so conspicuously marked with the lines of growth, which in our specimen are elosely set and strikingly bifurcated. Another form somewhat allied, but having more numerous growth striæ, and a higher shell, is G. consimilis of Billings† from the Silurian of Nova Seotia.

Horizon and Locality.-Silurian (Yeringian). In mudstone N. of Lilydale. Presented by the Rev. A. W. Cresswell, M.A. [989.]

Goniophora ef. glaucus, J. Hall sp. Pl. VI., Fig. 81.

Sanguinolites glaucus, Hall, 1870, Prelim. Notice, Lamell, 2, p. 38.

Goniophora glaucus, Hall, 1885, Pal. N. York, Vol. V., Pt. I., Lamell. II., p. 299, Pl. XLIII., Fig. 16; Pl. XLIV., Figs. 10-17.

Observations.--Our specimen is imperfect, but the anterior and most characteristic part of the shell is represented.

The habit of the shell is short. The surface is finely striated, and the striæ turn up at a steep angle over the umbonal ridge; this latter feature itself indicates a short form. The beaks are small and strongly incurved, whilst the umbonal ridge is sharp and widely curved. Hall's specimens came from the Hamilton Group of New York State.

Horizon and Locality .--- Silurian (Melbournian).--- From the mudstone of the Yarra Improvement Works, S. Yarra. Presented by Mr. F. P. Spry. [7945.]

Family Pleurophoridæ.

Genus Cypricardinia, J. Hall, 1859.

Cypricardinia contexta, Barrande. Plate VI., 82, 83, 84.

Pterinea ? planulata, Salter pars, (non Conrad), 1848, in Phillips, Mem. Geol. Surv. Gr. Brit., Vol. II., Pt. I., p. 368, Pl. XXIII., Figs. 2 and 4.

^{*}Cypricardia cymbæformis, Sow., in Murchison's Silurian System, Pt. II., 1839, p. 602, Pl. III., Fig. 10*a*, p. 609, Pl. V., Fig. 6. † Pal. Fossils, Geol. Surv. Canada, Vol. II., Pt. 1., p. 135, Pl. VIII., Fig. 8

Cypricardinia nitidula, var. contexta, Barrande, 1881, Syst. Sil. Bohême, Vol. VI., Pt. I., Pl. 257, Fig. IV., 19-24.

Observations.-Barrande's Cypricardinia nitidula is probably the same form as C. planulata, and it therefore falls into the synonymy of the latter species. The variety contexta of the same author, however, is undoubtedly similar to some of the British fossils described by Salter under Conrad's name of C. planulata, but from which they differ in having a secondary interlamellar ornament. The Victorian specimens show the striæ to be often arranged in chevron fashion, and a tendency in this direction is indicated in one of Salter's figures (Fig. 4, loc. cit.), shown by the peculiar twist of the radii. The Bohemian, British and Victorian fossils, having a similar ornamentation, may perhaps be more conveniently referred to as Cypricardinia contexta, Barrande. The British examples of C. contexta were described by Salter as being pretty generally distributed through the Wenlock and L. Ludlow series, where it appears to be associated, as in Bohemia, with C. planulata. The Bohemian examples are recorded from Stage Ff_2 , which by Kayser and others is now considered to be Lower Devonian, although formerly placed in the Silurian.

Another striated form of the same type of shell as the above is to be found in Sandberger's C. crenistria,* represented by the more highly convex right valve. In this species, however, the striæ are essentially regular and radial.

Horizon and Locality.—Silurian (Yeringian). From the parish of Yering, coll. Geol. Surv. Vict., 1862; north of Lilydale, presented by the Rev. A. W. Cresswell, M.A.; from a shallow well near Croydon, presented by Mr. Thos. Warr. [7946, 2241-2].

Family Lucinidæ.

Genus PARACYCLAS, J. Hall, 1843.

Paracyclas siluricus, sp. nov. Pl. VI., Figs. 85, 85a.

Description.—Shell orbicular, length equal to the height; more or less strongly convex, compressed in the cardinal region. Beaks central, prominent, roundly acuminate. Anterior border not so widely rounded as the posterior, and less compressed.

^{*} Die Versteinerungen des rheinischen Schichten Systems in Nassau, 1856, p. 263, Pl. XXVIII., Figs. 5, 5a, b.

Ornamented with concentric rings of growth, appearing as irregular folds, and most strongly marked near the extremities. All the examples known at present from Victoria are in the form of sandstone casts, so that the finer markings, if any, have perchance been lost. In wax squeezes taken from these casts there seem to be faint traces of a feeble radial, linear sculpturing, such as is seen in Paracyclas lineata, Goldfuss sp.*, which, by the way, our species otherwise resembles, with the exception that the latter is more regularly convex over the whole surface.

Measurements.—Figured specimen : Length, 15.5 mm.; height, 15.5 mm.; depth of valve, 3.5 mm.

Observations.—The present species resembles McCoy's Anodontopsis bulla[†] in its general shape, but differs in the coarser sculpturing of the shell-surface. The A. bulla, McCoy, does not appear to show any decided affinities with the other species described under the generic name Anodontopsis by McCoy, and seems to be a typical example of the earlier described genus *Paracyclas*.

It is of much interest to record that McCoy indicated the actual specimens with which I am now dealing as "a new form of Anodontopsis allied to A. bulla," by a pencil note written on the tablet of a mounted series in the Museum. The generic name Anodontopsis, besides being ante-dated by Paracyclas, appears to embrace three generic types as exemplified by McCoy's published species in his "British Palæozoic Fossils," as follow :-

Anodontopsis bulla, MeCoy = Paracyclas, J. Hall, 1843.

A. angustifrons, MeCoy = Modiomorpha, J. Hall, 1870.

A. quadratus, McCoy = Cypricardella, J. Hall, 1856 (Microdon, Conrad, 1842—pre-occupied by Agassiz's genus).

Another species which may be cited for comparison with ours is *Paracyclas elliptica*, J. Hall,[‡] from the Corniferous Limestone and the Hamilton Group of the United States and Canada. It is, however, not so high, and the liræ are more distinct and more closely set.

Horizon and Locality.-Silurian (Melbournian). Coll. Gcol. Surv., Moonee Ponds Creek, Flemington. Ranges east of Heathcote, B^b 50, very common. [7947 (type), 7948.]

^{*} Petrefactiæ Germaniæ, 1834-40, p. 227, Pl. CXLVI., Figs. Sa. b. + Lucina bulla, McCoy sp., Syn. Silur. Foss., Ireland, 1846, p. 17, Pl. II., Fig. 1. Anodontopsis bulla, McCoy, 1852, Brit. Pal. Foss., Pt. II., p. 271, Pl. 1K., Figs. 11-13. ‡ Pal. N. Vork, Vol. V., Pt. I., 1885, Lamell. II., p. 440, Pl. LXXII., Figs. 23-33; Pl. XCV., Fig. 18.

Paracyclas siluricus, var. heathcotiensis, nov. Pl. VI., Figs. 86, 86a.

Description.—Suborbicular, rounded in front, subtruncate behind. Beaks central, salient and subacuminate. sharper than in the preceding species. Valves strongly convex, especially in the umbonal region, where they become almost ridge-like; superficial markings in the form of fine concentric striæ.

Measurements.-Length, 13.5 mm.; height, 13.5 mm.; depth of valve, 4 mm.

Observations.—This variety presents marked differences from the foregoing species, but in view of the fact that only a single example has occurred up to the present, and in association with the specific form, it will be safer for the present to regard it merely as a variety. In common with the type form, the figured specimen shows obscure indications of a radial lineation of the shell.

Horizon and Locality.—Silurian (Melbournian). Ranges east of Heathcote, coll. Geol. Surv., Vict., B^b 50. [988.]

INDEX TO VICTORIAN SILURIAN PELECYPODA, WITH REFERENCES TO THEIR GEOLOGICAL HORIZONS.

 $M\!=\!Melbournian$ or older Silurian ; $Y\!=\!Yeringian$ or younger Silurian.

	Page		Page
abbreviata (Grammysia)	14	costatum (Conocardium)	45
Actinodesma cf. ampliata, Phillips	5	croydonensis (var. of Actinopteria	
sp. Y	41	asperula)	47
Actinopteria asperula, McCoy sp. va	r.	Ctenodonta portlocki, sp. nov. M and	
Acroydonensis, var. nov. Y	47	Y	24
Actinopteria boydi, Conrad sp. Y		cunei/ormis (Grammysia)	16
Actinopteria heathcoticnsis, sp. nov		Cypricardinia contexta, Barrande. Y	53
M Actinopteria cf. sowerbii, McCoy	48	Edmondia perobliqua, sp. nov. M	18
Actinopteria cf. sowerbii, McCoy	r	filosum (Paracardium)	23
sp. Y	48	gippslandica (Panenka)	21
Actinopteria texturata, Phill. sp. Y	46	glaucus, cf. (Goniophora)	53
acuticostata (Ambonychia)		Glossites victoriæ, sp. nov. Y	52
acutirostris (Mytilarca)		Goniophora australis, sp. nov. Y	52
æqualis (Parallelodon)		Goniophora cf. glaucus, J. Hall sp.	
Ambonychia acuticostata, McCoy. Y		M	53
ampliata cf. (Actinodesma)		Grammysia abbreviata, sp. nov. M	
ancilla (Prælucina)		and Y	14
antistriatum (Lunulicardium) .	0.0	Grammysia ci. arcuata, Conrad sp.	
arcæformis (Nucula)	- 10	Y	15
arcuata, cf. (Grammysia)		Grammysia cuneiformis, R. Eth. fil.	
asperula, var. croydonensis (Ac		M	16
tinopteria)		Grammysia aff. plena, J. Hall M	16
australis (Goniophora)		heathcotiensis (Actinopteria)	48
australis (var. of Modiolopsis nasuta)	51	heathcoticnsis (Leptodomus)	17
australis (var. of Nucula opima) .		heathcotiensis (var. of Paracyclas	
australis (Orthonota)	. 13	siluricus)	56
Aviculopecten spryi, sp. nov. M .	. 49	jutsoni (Nuculites)	27
bellulum (Conocardium)		kilmoriensis (? Parallelodon)	39
boydi (Actinopteria)	. 47	lamellata (Nucula)	32
brevis, cf. (Palaroneilo)		Leiopteria cf. oveni, J. Hall Y	49
Cardiola cornucopia, Goldfuss sp. M		Leptodomus heathcotiensis, sp. nov.	
in Inta (Danonka)		M	17
coarctatus (Nuculites)		Leptodomus maccoyianus, sp. nov. M	16
complanala (Moutolopsis) ·······	. 50	lineuta (Pterinea)	* *
Conocardium bellulum, Cresswell sp		<i>lirala</i> , cl. (<i>Nucula</i>)	32
Y	. 45	Lunnlicardium antistriatum, sp. nov.	
Conocardium costatum, Cresswell sp		Y	42
? M and Y		maccoyianus (Leptodomus)	~ ~ ~
constricta, ? (Palæoneilo)		maccoyianus (Nuculites)	25
contexta (Cypricardinia)		melbournensis (Modiolopsis)	~ 0
cornucopiæ (Cardiola)	. 20	melbournensis (Nucula)	- 28
*		- 7	

[57]

	Desig		Page
Modiolopsis complanata, Sowerby sp.	Page	Panenka gippslandica, McCoy Y .	
	50	Panenka planicosta, sp. nov. Y	. 21
M Modiolopsis melbournensis, sp. nov.	00	Paracardium filosum, sp. nov. Y	. 23
	50	Paracyclas siluricus, sp. nov. M	. 54
M Modiolopsis nasuta, Conrad sp., var.	00	Paracyclas siluricus, var. heathcotien	_
australis, nov. M	51	sis, nov. M	56
Mytilarca acutirostris, sp. nov. Y	44	Parallelodon æqualis, sp. nov. M	39
A REAL AND A	51	? Parallelodon kilmoriensis, sp. nov.	
nasuta, var. (Modiolopsis)	-30	M	. 39
Nucula lamellata, J. Hall M and Y	-32	Parallelodon spryi, sp. nov. Y	38
Nucula cf. lirata, Conrad sp. M	$32 \\ 32$	perobliqua (Edmondia)	18
Nucula melbournensis, sp. nov. M	28	planicosta (Panenka)	21
Nucula opima, J. Hall sp., var.	04	plena, aff. (Grammysia)	16
	31	portlocki (Ctenodonta)	$\frac{10}{24}$
37 7 . 7 * 34	30	Prælucina ancilla, Barrande Y	$\frac{24}{23}$
	$\frac{50}{29}$	(1)	9.0
Nucula umbonata, sp. nov. M Nuculites coarctatus, Phillips sp. M	$\frac{26}{26}$	Distance I' and Ci 110 M	40
Nuculites jutsoni, sp. nov. ? Y	27	2 Duni u ini a Mich Mi	4.9
Nuculites maccoyianus, sp. nov. 1	41		
and V	25		4,56
Nuculites subquadratus, sp. nov. M	$\frac{20}{27}$	solenoides, cf. (Palæanatina)	4, 50
opima var. (Nucula)	31	soverbii (Actinopteria)	48
Orthonota australis, sp. nov. M	13^{11}	amostality (D. I 'I')	05
oweni, cf. (Leiopteria)	49	C.I. I. I.	
Palwanatina cf. solenoides, J. Hall	то	V	1.0
M	18	spryi (Ariculopecten)	10
Palæoneilo cf. brevis, J. Hall M	37	anni (Dunallaladan)	9.0
Palæoneilo ? constricta, Conrad sp.			07
M	36	taulori (Narala)	90
Palæoneilo producta, sp. nov. M	36	tomainstring of (D-1	0.77
Palconeilo raricosta, sp. nov. Y	34	tomariating to 12 Decision)	4.1
Palæoneilo spectabilis, sp. nov. M	35	tortainata (Actin antenia)	10
Palæoneilo cf. tenuistriata, J. Hall	00	amponata (Numla)	00
M	37	matoria (Classien)	FO
Palæoneilo victoriæ, sp. nov. M	33	matania (Dulas	0.0
Panenka cingulata, sp. nov. Y	22	washington anging (Sanhan adam)	10
T monthe on differences als work T	And And	warburtonensis (Sphenotus)	19

INDEX TO VICTORIAN SILURIAN PELECYPODA—continued.

EXPLANATION OF PLATES.

I.

Fig.

- I. Orthonota australis, sp. nov. [Type.] Moonee Ponds Creek. [7869.] Nat. size.
- 2. Grammysia abbreviata, sp. nov. [Type.] S. Yarra. [7871.] $\times 2$
- 3. Parallelodon spryi, sp. nov. [Type.] Wandong. [7950.] Nat. size.
- 4. Leptodomus maccoyianus, sp. nov. [Type.] Broadhurst's Creek. [976.] × 2.
- 5. L. heathcoticnsis, sp. nov. [Type.] Heathcote. [987.] × 2.
- 6. Palæanatina cf. solenoides, J. Hall. S. Yarra. [7875.]
- 7. Edmondia perobliqua, sp. nov. [Type.] S. Yarra. [7876.] ×13.
- 8. E. perobliqua, sp. nov. S. Yarra. [7877.] × 2. 9. E. perobliqua. sp. nov. Domain Rd., S. Yarra. [2239.] × 3/2.
- 10. Sphenotus warburtonensis, sp. nov. [Type.] Right valve, internal cast. Reefton, Warburton. [2240.] Nat. size.
- 11. Cardiola cornucopia, Goldfuss sp. S. Yarra. [7878.] Nat. size.
- 12. C. cornucopia, Goldfuss sp. Moonee Ponds Creek. [978.] Nat. size.
- 13. Panenka planicosta, sp. nov. [Type]. Mount Matlock. [7879.] ×4
- 14. P. cingulata, sp. nov. [Type.] McMahon's Creek, Upper Yarra. [2263.] Nat. size.
- 15. Paracardium filosum, sp. nov. [Type.] From a wax impression of an external mould. Starvation Creek, Upper Yarra. [7881.] × 2. 16. P. filosum, sp. nov. Cardinal aspect of same × 3.

II.

- 17. Ctenodonta portlocki, sp. nov. Wilson's Station, Lilydale. [7884.] X 2.
- 18. C. portlocki, sp. nov. [Type.] S. Yarra. [7883.] × 2.
- 19. C. portlocki, sp. nov. S. Yarra. [7885.] × 2.
- 20. C. portlocki, sp. nov. S. Yarra. [7886.] × 2.
- 21. Nuculites maccovianus, sp. nov. [Type.] S. Yarra. [7887.] X 2
- 22. N. maccoyianus, sp. nov. Junction of Woori Yallock and Yarra. [7888.] × 2.
- 23. N. maccoyianus, sp. nov. S. Yarra. [7889.] × 2.
- 24. N. coarctatus, Phillips, sp. A short variety. S. Yarra. [7890.] X 2.
- 25. N. coarctatus, Phill., sp. Typical form, from W. of Mt. Disappointment. [7891.] × 2.
- 26. N. subquadratus, sp. nov. W. of Mt. Disappointment. [977.] X2
- 27. N. subquadratus, sp. nov. [Type.] × 2. 27A, Anterior of valve more highly magnified to show surface ornament. N. of Yan Yean. [7892.] ×4.
- [Type.] Wandong. [7893.] 28. N. jutsoni sp. nov. $\times 2$
- 29. Nucula melbournensis, sp. nov. Internal mould. S. Yarra. [7896.] X 2.

. · · · · · · · · · · ·

- 30. Nucula melbournensis, sp. nov. A sub-orbicular variety. Domain Rd. sewer, S. Yarra. $[985.] \times 2.$
- 31. N. melbournensis, sp. nov. [Type.] 31A, umbonal aspect of left valve. S. Varra. [7895.] × 2.
- 32. N. ? melbournensis, sp. nov. 32A, antero-dorsal view. Merri Creek, Kalkallo. [7879.] × 2.
- 33. N. ? melbournensis, sp. nov. Attached valves. 33A antero-dorsal profile of values. S. Yarra, $[7898.] \times 2$.
- 34. N. umbonata, sp. nov. [Type.] Kilmore. [7899.] × 2
- 35. N. umbonata, sp. nov. Inner surface of valve showing cardinal line and ligament pit. Van Yean. [7900.] × 2.
- 36. N. arcaformis, sp. nov. [Type.] Domain Rd. sewer, S. Yarra, [7901.] $\times 2.$
- 37. N. taylori, sp. nov. [Type.] S. Yarra. [7907.] × 2.
- 38. N. taylori, sp. nov. Wax impression of an internal mould. Broadhurst's Creek, E. of Kilmore. [7908.] × 2.

III.

- 39. Nucula opima, J. Hall, sp., var. australis, var. nov. Yan Yean. [7910.] X 2.
- 40. N. opima, J. Hall, sp., var. australis, var. nov. [Type.] Yan Yean. [7909.] × 2.
- 41. N. opima, J. Hall, sp. var. australis, var. nov. S. Yarra. [7911.] × 2.
- 42. N. opima, J. Hall, sp., var. anstralis. Internal cast. Fraser's Creek, Springfield. $[965.] \times 2.$
- 43. N. opima, J. Hall sp., var. australis, var. nov. Abnormal form, South Yarra. [7912.] × 2.
- 44. N. ef. lirata, Conrad sp. Van Vean. [7914.] × 3.
- 45. N. lamellata, J. Hall. A short variety. Broadhurst's Creek, E. of Kilmore. $[2252.] \times 2.$
- 46. N. lamellata, J. Hall. Schist Hill, Merri Creek. [2243.] × 2.
- 47. Palæoneilo victoriæ, sp. nov. Left valve. [Type.] S. Varra. [7915.] $\times 2.$
- 48. P. victoria, sp. nov. Elongate form ; the two valves with the cardinal lines in position. S. Yarra. [7916.] × 2.
- 49. P. victoria, sp. nov. Right valve of an elongate and finely costate Domain Road sewer, S. Yarra. [7917.] × 2. form.
- 50. P. raricosta, sp. nov. [Type.] Left valve. Junction of Woori Yallock and Yarra. [7918.] × 2.
- 51. P. spectabilis, sp. nov. Right valve. [Type.] S. Yarra. [7919.] × 2.
- 52. P. spectabilis, sp. nov. Interior of left valve and cardinal area of right valve. Jolimont, E. Melbourne. [7920.] × 2.
- 53. P. producta, sp. nov. [Type.] 53A, dorsal aspect of right valve. S. Yarra. [7921.] × 2.
- 54. P. ? constricta, Conrad sp. Cast of right valve. S. Yarra. [7923.] X 2.
- 55. P. cf. brevis, J. Hall. Merri Creek, Kalkallo. [968.] 56. P. cf. tenuistriata, J. Hall. Merri Creek, Kalkallo. [967.] × 3

× 2.

IV.

- 57. Parallelodon aqualis, sp. nov. [Type.] S. Yarra. [7924.] ×3.
- 58. ? Parallelodon kilmoriensis, sp. nov. [Type.] Kilmore. [7925.] × 2.
- 59. ? P. cf. kilmoriensis, sp. nov. Swanston St. sewer. [7926.] × 2.
- 60. Pterinea lineata, Goldfuss. Left valve. Croydon, near Lilydale. [7927.] Nat. size.
- 61. P. tenuistriata, McCoy. S. Yarra. [7928.] × 3
- 62. Lunulicardium antistriatum, sp. nov. [Type.] McMahon's Creek. [2257.] Nat. size.
- 63. L. antistriatum, sp. nov. Reefton, Warburton. [2255.] Nat. size. 63A. L. antistriatum, sp. nov. Vental margin of shell. Reefton, Warburton. [2255.] Nat. size.
- 64, 65. ? Lunulicardium antistriatum, sp. nov. Probably young examples. Mouth of Starvation Creek, Upper Yarra. [2260-61.] $\times 2.$
- 66. Ambonychia acuticostata, McCoy. Cave Hill, Lilydale. [2268.] × 2.
- 67. Mytilarca acutirostris, sp. nov. [Type.] Junction of Woori Yallock and Yarra. [7930.] × 2.
- 68. Actinopteria texturata, Phillips, sp. (x 2): 68A, portion of shellsurface more highly magnified (× 4). Near Lilydale. [2264.]
- 69. A. boydi, Conrad, sp. Near Lilydale. [7933.] × 2.

V.

- 70. Actinopteria boydi, Conrad, sp. Another specimen to show variation in surface ornament. Croydon, near Lilydale. [7935.] Nat. size.
- 71. A. asperula, McCoy, sp., var. croydonensis, var. nov. Croydon, near Lilydale. [7936.] Nat. size.
- 72. A. cf. sowerbii, McCoy, sp. From a wax impression. Reefton, near Warburton, Upper Yarra. [7937.] Nat. size.
 73. A. heathcotiensis, sp. nov. [Type.] Heathcote. [7838.] Nat. size.
- 74. Leiopteria cf. oweni, J. Hall. Left valve. 74A, profile. Croydon, near Lilydale. [7939.] Nat. size.
- 75. Aviculopecten spryi, sp. nov. [Type.] S. Yarra. [7940.] × 3.
- 76. Modiolopsis melbournensis, sp. nov. [Type.] Left valve. 76A, anterodorsal profile of valve. S. Yarra. [7941.] × 2.
- 77. M. complanata, Sowerby, sp. S. Yarra. [7942.] × 2.

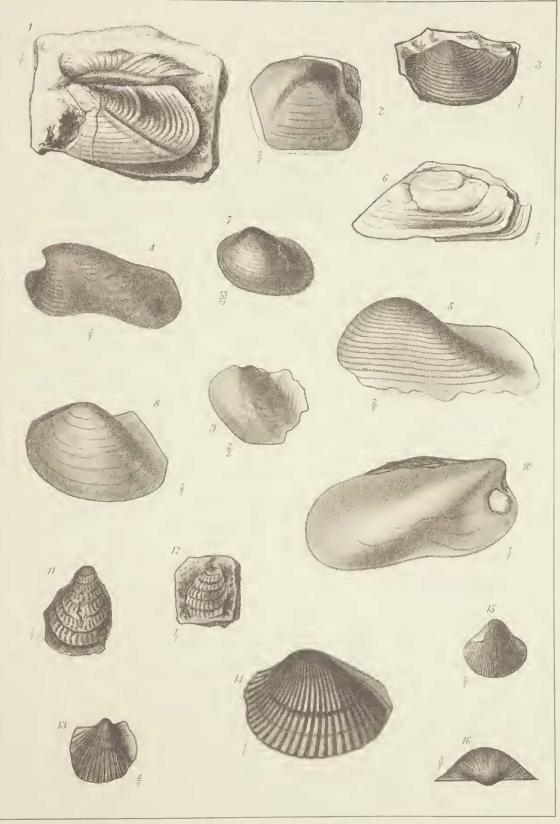
VI.

- 78. Modiolopsis nasuta, Conrad, sp. var. australis, var. nov. [Type.] S. Yarra. [7943.] × 2.
- 79. Glossites victoria, sp. nov. [Type.] Croydon, near Right valve. Lilydale. [7944.] × 2.
- 80. Goniophora australis, sp. nov. [Type.] N. of Lilydale. [989.] ×3/2. 81. G. cf. glaucus, J. Hall, sp. S. Yarra. × 2. [7945.]

- 82. Cypricardinia contexta, Barrande. Right valve. Croydon, near Lilydale. [7946.] × 2. 83. C. contexta, Barrande. Surface of right valve on the umbonal slope.
- Croydon, near Lilydale. [7946.] ×4. 84. C. contexta, Barrande. Left valve. Yering, Upper Yarra. [2242.]
- × 2.
- 85. Paracyclas siluricus, sp. nov. [Type.] 85A, umbonal aspect of left valve. Ranges E. of Heathcote. [7947.] × 2.
 86. P. siluricus, var. heathcotiensis, var. nov. [Type.] 86A, umbonal aspect, left valve. Heathcote. [088.] × 2
- aspect, left valve. Heathcote. [988.] × 2.
- 87. Actinodesma cf. ampliata, Phillips, sp. N. of Lilydale. [2267.] Nat. size.
- 88. Prælucina ancilla, Barrande. From a wax impression of a mould of a right valve in hardened mudstone. 88A, umbonal aspect. Maindample, Gippsland. [7882.] Nat. size.

MEM. NAT. MUS., Melbourne. 2.

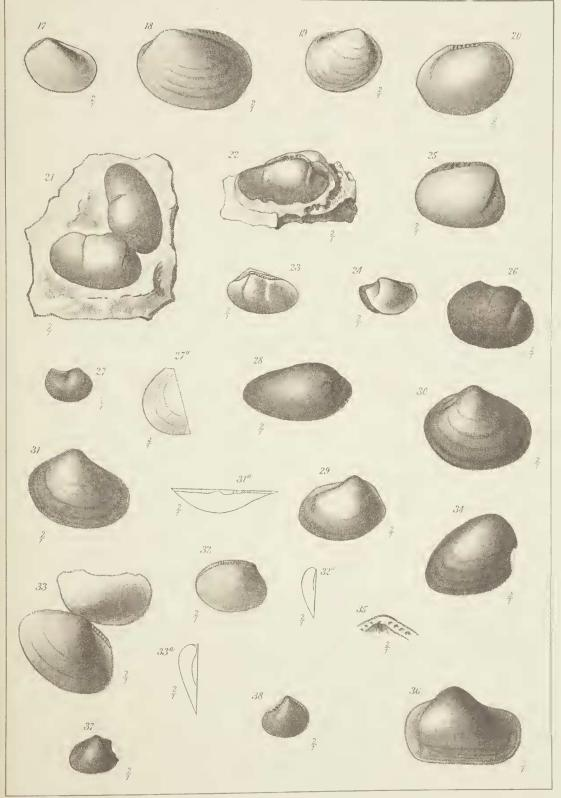
PLATE L



F. Chapman ad nat del.

J Kemp, Acting Gov.t Printer.'

Mem. Nat. Mus., Melbourne. 2.

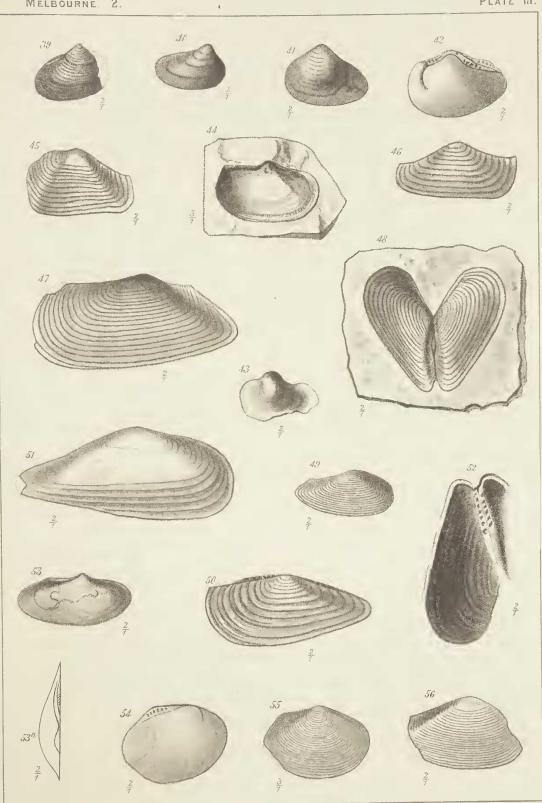


F. Chapman ad nat. del.

J.Kemp, Acting Govt Printer

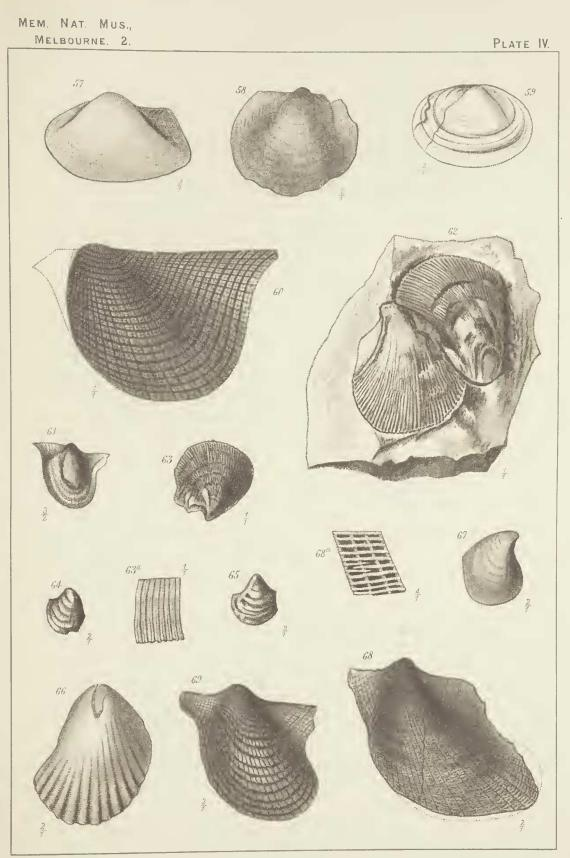


PLATE III.



F Chapman ad nat.del.


J.Kemp, Acting Gov^t Printer



F. Chapman ad nat.del.

J.Kemp, Acting Govt Printer


MEM. NAT. MUS., Melbourne. 2.



F. Chapman, ud net del

. Kny heary Venuer

MEM. NAT. MUS., Melbourne. 2.



F. Chapman, ad nat. del.

J.Kemp, Acting Gov^tPrinter.